

#### Technical Data Data Sheet N1060, Rev. A

**Green Products** 

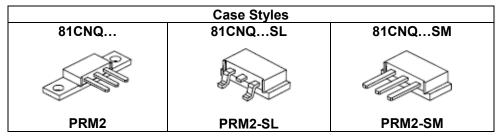
# **81CNQ SERIES SCHOTTKY RECTIFIER**

## Applications:

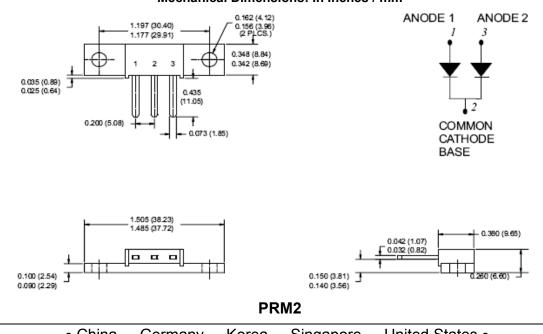
- Switching power supply
- Converters
- Free-Wheeling diodes
- Reverse battery protection

### Features:

- 175℃ T<sub>J</sub> operation
- Center tap module
- Very Low forward voltage drop
- High purity, high temperature epoxy encapsulation for enhanced mechanical strength and moisture resistance
- High frequency operation
- Guard ring for enhanced ruggedness and long term reliability
- Low profile, high current package
- This is a Pb Free Device
- All SMC parts are traceable to the wafer lot
- Additional testing can be offered upon request



#### Mechanical Dimensions: In Inches / mm

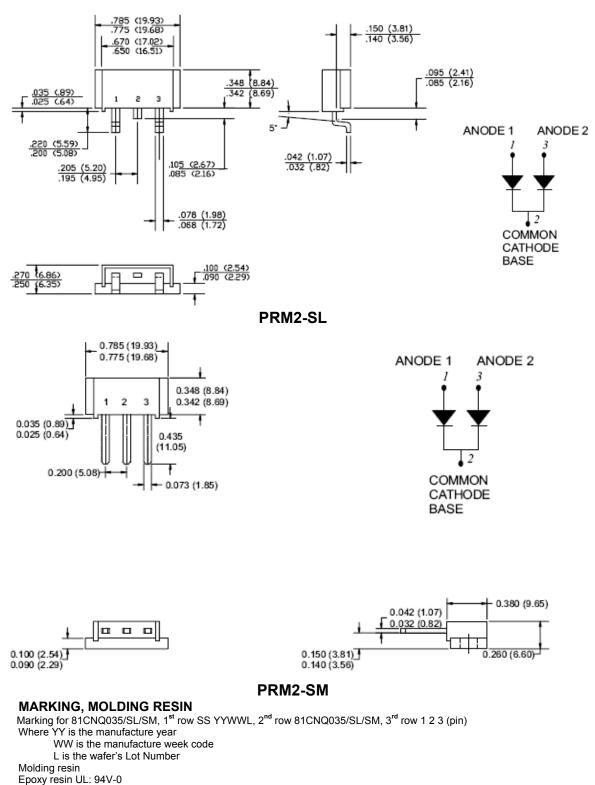


China - Germany - Korea - Singapore - United States
http://www.smc-diodes.com - sales@ smc-diodes.com



### **Green Products**





China - Germany - Korea - Singapore - United States

• http://www.smc-diodes.com - sales@ smc-diodes.com •



#### Technical Data Data Sheet N1060, Rev. A

## Green Products

## **Ordering Information:**

Device	Package	Terminals finish	Shipping
81CNQ035	PRM2	Nickel plated	48pcs / box
81CNQ035S2	PRM2	Pure Sn dipped	48pcs / box
81CNQ040	PRM2	Nickel plated	48pcs / box
81CNQ040S2	PRM2	Pure Sn dipped	48pcs / box
81CNQ045	PRM2	Nickel plated	48pcs / box
81CNQ045S2	PRM2	Pure Sn dipped	48pcs / box

For information on tape and reel specifications, including part orientation and tape sizes, please refer to our Tape and Reel Packaging Specification.

### Maximum Ratings:

Characteristics	Symbol	Condition	Max.	Units
Peak Repetitive Reverse Voltage Working Peak Reverse Voltage DC Blocking Voltage	V <sub>RRM</sub> V <sub>RWM</sub> V <sub>R</sub>	-	35(81CNQ035) 40(81CNQ040) 45(81CNQ045)	V
Average Rectified Forward Current	I <sub>F (AV)</sub>	50% duty cycle $@T_c = 141^{\circ}C$ , rectangular wave form	80	А
Peak One Cycle Non-Repetitive Surge Current(per leg)	I <sub>FSM</sub>	8.3 ms, half Sine pulse	950	А
Non-Repetitive Avalanche Energy(peg leg)	E <sub>AS</sub>	T <sub>J</sub> =25℃,I <sub>AS</sub> =8A,L=1.7mH	54	mJ
Repetitive Avalanche Current(peg leg)	I <sub>AR</sub>	Current decaying linearly to zero in 1 $\mu$ sec Frequency limited by T <sub>J</sub> max. V <sub>A</sub> =1.5×V <sub>R</sub> typical	8	А



### Technical Data Data Sheet N1060, Rev. A

## Green Products

### **Electrical Characteristics:**

Characteristics	Symbol	Condition	Тур.	Max.	Units
Forward Voltage Drop (per leg) *	$V_{\rm F1}$	@ 40A, Pulse, T <sub>J</sub> = 25 °C @ 80A, Pulse, T <sub>J</sub> = 25 °C	0.54 0.64	0.60 0.74	V
	V <sub>F2</sub>	@ 40A, Pulse, T <sub>J</sub> = 125 °C @ 80A, Pulse, T <sub>J</sub> = 125 °C	0.46 0.56	0.54 0.66	V
Reverse Current (per leg) *	I <sub>R1</sub>	$@V_R = rated V_R T_J = 25 \circ C$	0.03	5	mA
	I <sub>R2</sub>	$@V_R$ = rated V <sub>R</sub> T <sub>J</sub> = 125 °C	25	45	mA
Junction Capacitance (per leg)	CT	@V <sub>R</sub> = 5V, T <sub>C</sub> = 25 °C f <sub>SIG</sub> = 1MHz	2200	2600	pF
Series Inductance (per leg)	Ls	Measured lead to lead 5 mm from package body	5.5	-	nH
Voltage Rate of Change	dv/dt	-	-	10,000	V/μs

\* Pulse Width < 300µs, Duty Cycle <2%

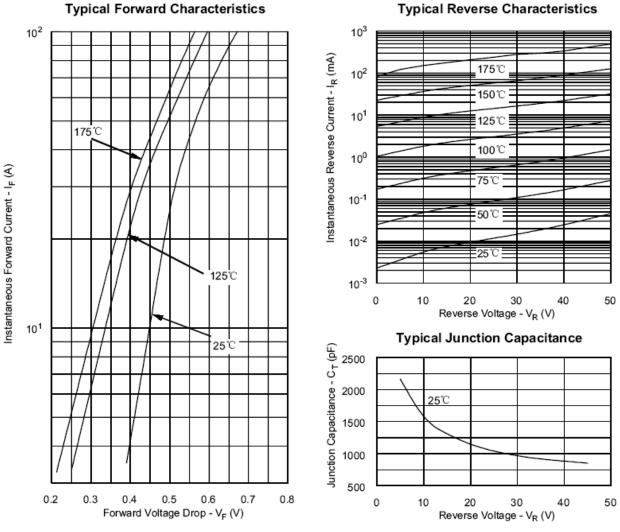
# **Thermal-Mechanical Specifications:**

Characteristics	Symbol	Condition	Specification	Units	
Junction Temperature	TJ	-	-55 to +175	°C	
Storage Temperature	T <sub>stg</sub>	-	-55 to +175	°C	
Typical Thermal Resistance Junction to Case (per leg)	R <sub>θJC</sub>	DC operation	0.85	°C/W	
Typical Thermal Resistance Junction to Case (per package)	$R_{ ext{ heta}JC}$	DC operation	0.42	°C/W	
Typical Thermal Resistance, case to Heat Sink	$R_{ ext{ heta}cs}$	Mounting surface, smooth and greased	0.30	°C/W	
Mounting Torque	Тм	-	40(min)	Kalom	
Mounting Torque			58(max)	Kg-cm	
Approximate Weight	wt	-	7.8	g	
Case Style	PRM2 PRM2-SL PRM2-SM				



**Technical Data** Data Sheet N1060, Rev. A

### **Green Products**



• China - Germany - Korea - Singapore - United States • • http://www.smc-diodes.com - sales@ smc-diodes.com •



#### Technical Data Data Sheet N1060, Rev. A

### Green Products

#### DISCLAIMER:

1- The information given herein, including the specifications and dimensions, is subject to change without prior notice to improve product characteristics. Before ordering, purchasers are advised to contact the SMC - Sangdest Microelectronics (Nanjing) Co., Ltd sales department for the latest version of the datasheet(s).

2- In cases where extremely high reliability is required (such as use in nuclear power control, aerospace and aviation, traffic equipment, medical equipment, and safety equipment), safety should be ensured by using semiconductor devices that feature assured safety or by means of users' fail-safe precautions or other arrangement.

3- In no event shall SMC - Sangdest Microelectronics (Nanjing) Co., Ltd be liable for any damages that may result from an accident or any other cause during operation of the user's units according to the datasheet(s). SMC - Sangdest Microelectronics (Nanjing) Co., Ltd assumes no responsibility for any intellectual property claims or any other problems that may result from applications of information, products or circuits described in the datasheets.

4- In no event shall SMC - Sangdest Microelectronics (Nanjing) Co., Ltd be liable for any failure in a semiconductor device or any secondary damage resulting from use at a value exceeding the absolute maximum rating.

5- No license is granted by the datasheet(s) under any patents or other rights of any third party or SMC - Sangdest Microelectronics (Nanjing) Co., Ltd.

6- The datasheet(s) may not be reproduced or duplicated, in any form, in whole or part, without the expressed written permission of SMC - Sangdest Microelectronics (Nanjing) Co., Ltd.

7- The products (technologies) described in the datasheet(s) are not to be provided to any party whose purpose in their application will hinder maintenance of international peace and safety nor are they to be applied to that purpose by their direct purchasers or any third party. When exporting these products (technologies), the necessary procedures are to be taken in accordance with related laws and regulations.