

# SERIES: SDI50-U | DESCRIPTION: AC-DC POWER SUPPLY

#### FEATURES

- DoE Level VI, CoC Tier 2 efficiency
- 50 W power
- universal input (90~264 Vac)
- compact size
- single regulated output from 9~48 Vdc
- over voltage and short circuit protections
- UL/cUL, GS, and PSE safety approvals
- custom designs available

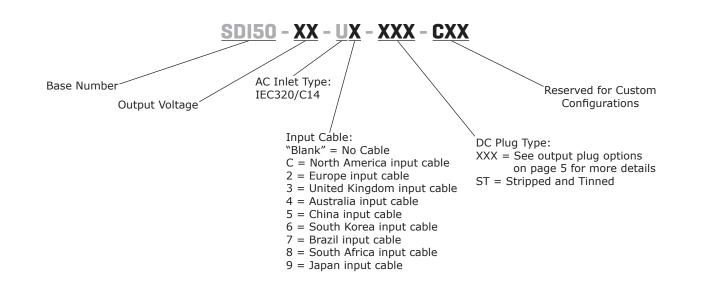


# 

MODEL	output voltage (Vdc)	output current max (A)	output power max (W)	ripple and noise <sup>1</sup> max (mVp-p)	efficiency level <sup>2</sup>
SDI50-9-U	9	5	45	100	VI
SDI50-12-U	12	4.2	50	120	VI
SDI50-15-U	15	3.34	50	150	VI
SDI50-18-U	18	2.78	50	180	VI
SDI50-19-U	19	2.64	50	190	VI
SDI50-24-U	24	2.1	50	240	VI
SDI50-48-U	48	1.05	50	480	VI

Notes: 1. At full load, nominal input, 20 MHz bandwidth oscilloscope, each output terminated with 0.1 µF multilayer ceramic and 10 µF low ESR electrolytic capacitors. 2. CoC Tier 2 compliant

## PART NUMBER KEY



CUI Inc | SERIES: SDI50-U | DESCRIPTION: AC-DC POWER SUPPLY

### INPUT

parameter	conditions/description	min	typ	max	units
voltage		90		264	Vac
frequency		47		63	Hz
current				1.2	А
inrush current	at 230 Vac, full load, 25°C, cold start			70	А
leakage current				3.5	mA
	at 230 Vac				
no load power consumption	9 Vdc model			0.10	W
	all other models			0.15	W

## OUTPUT

parameter	conditions/description	min	typ	max	units
regulation			±5		%

## PROTECTIONS

parameter	conditions/description	min	typ	max	units
over voltage protection output latch off				180	%
over current protection output shut down, auto recovery				180	%
short circuit protection	output shut down, auto recovery				

## **SAFETY & COMPLIANCE**

parameter	conditions/description	min	typ	max	units	
isolation voltage	input to output at 10 mA for 1 minute input to frame ground at 10 mA for 1 minute	3,000 1,500			Vac Vac	
isolation resistance	input to output at 500 Vdc input to frame ground at 500 Vdc	10 10			ΜΩ ΜΩ	
safety approvals	UL/cUL, GS, PSE, LPS					
EMI/EMC	FCC Part 15B Class B, CE					
MTBF as per Telcordia SR-332, 25°C		300,000			hours	
RoHS	2011/65/EU					

## **ENVIRONMENTAL**

parameter	conditions/description	min	typ	max	units
operating temperature		0		40	°C
storage temperature		-20		80	°C
operating humidity	non-condensing	20		80	%
storage humidity non-condensing		10		90	%

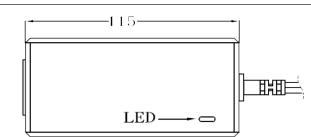
.....

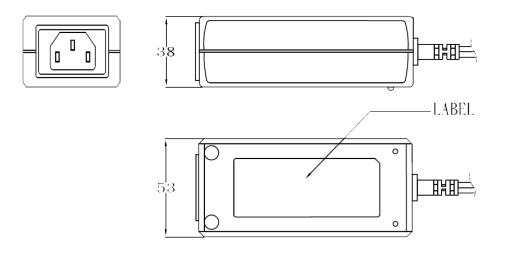
## **MECHANICAL**

parameter conditions/description		min	typ	max	units
dimensions	115 x 53 x 38				mm
inlet plug	IEC320/C14				
weight	without ac cord		310		g

## **MECHANICAL DRAWING**


units: mm





## DC CORD

#### units: mm



#### Table 1

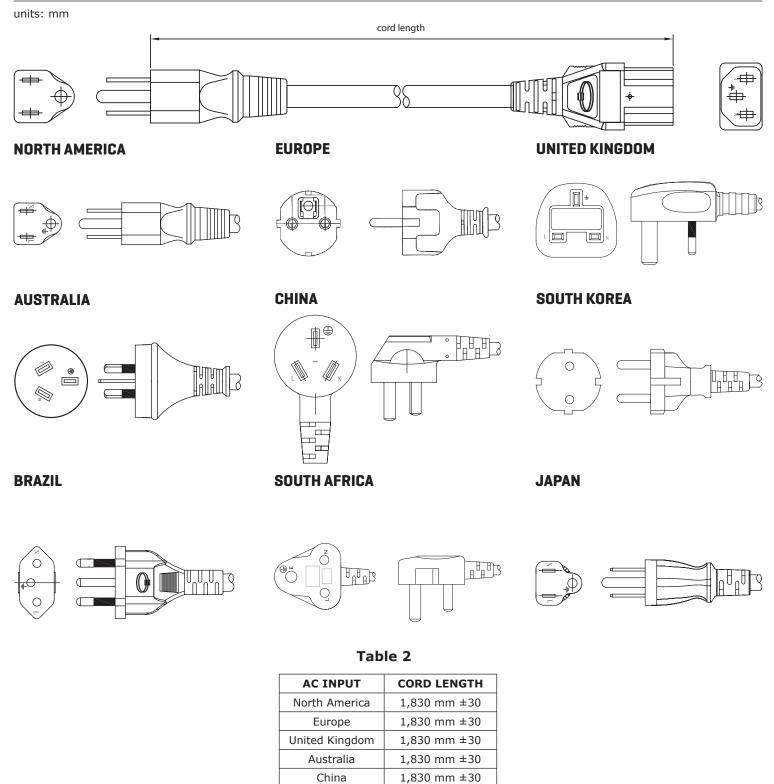
MODEL NO.	CABLE	CORD LENGTH
SDI50-9-U	UL2468, 18 AWG	1,500 mm ±30
SDI50-12-U	UL2468, 18 AWG	1,500 mm ±30
SDI50-15-U	UL2468, 18 AWG	1,500 mm ±30
SDI50-18-U	UL2468, 18 AWG	1,500 mm ±30
SDI50-19-U	UL2468, 18 AWG	1,500 mm ±30
SDI50-24-U	UL2468, 18 AWG	1,500 mm ±30
SDI50-48-U	UL2468, 20 AWG	1,500 mm ±30

.....

.....

CUI Inc | SERIES: SDI50-U | DESCRIPTION: AC-DC POWER SUPPLY

## AC CORD



1,830 mm ±50

1,830 mm ±30

1,830 mm ±50 1,830 mm ±30

.....

South Korea

Brazil

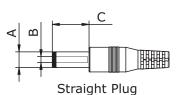
South Africa

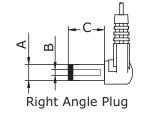
Japan

.....

## **OUTPUT PLUG OPTIONS**

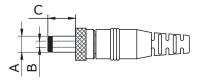
## **Standard DC Plug**





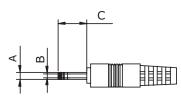
Size	А	В	С	Unit
5	5.5	2.1	9.5	mm
6	5.5	2.5	9.5	mm
7	3.5	1.35	9.5	mm
8	3.8	1.35	9.5	mm
9	3.8	1.05	9.5	mm

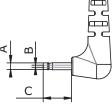
## **Locking DC Plug**



Size	А	В	С	Unit
10	5.5	2.1	9.5	mm
11	5.5	2.5	9.5	mm

## **EIAJ DC Plug**



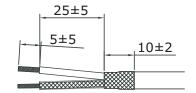


Size	EIAJ	А	В	С	Unit
12	EIAJ-1	2.35	0.7	9.5	mm
13	EIAJ-2	4.0	1.7	9.5	mm
14	EIAJ-3	4.75	1.7	9.5	mm

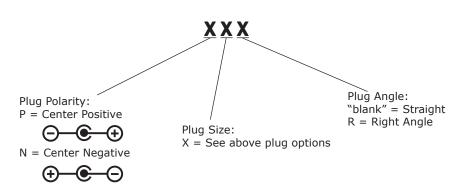
Straight Plug

Right Angle Plug

## **Stripped and Tinned**



## **DC Plug Type**



\*Contact CUI for additional plug options

## **REVISION HISTORY**

rev.	description	date
1.0	initial release	05/13/2015
1.01	updated datasheet	09/15/2016

The revision history provided is for informational purposes only and is believed to be accurate.



Headquarters 20050 SW 112th Ave. Tualatin, OR 97062 800.275.4899

Fax 503.612.2383 cui.com techsupport@cui.com

This device complies with part 15 of the FCC Rules. Operation is subject to the following two conditions: (1) This device may not cause harmful interference, and (2) this device must accept any interference received, including interference that may cause undesired operation.

(2) this device must decept any interference received, including interference that may cause undesired operate

 $\mbox{CUI}$  offers a one (1) year limited warranty. Complete warranty information is listed on our website.

CUI reserves the right to make changes to the product at any time without notice. Information provided by CUI is believed to be accurate and reliable. However, no responsibility is assumed by CUI for its use, nor for any infringements of patents or other rights of third parties which may result from its use.

CUI products are not authorized or warranted for use as critical components in equipment that requires an extremely high level of reliability. A critical component is any component of a life support device or system whose failure to perform can be reasonably expected to cause the failure of the life support device or system, or to affect its safety or effectiveness.