cannon

PL Series Plastic Push Pull Interconnects



When it matters most

For more than a century, ITT Cannon has developed innovative interconnect solutions for the world's most critical applications. With facilities in the United States, Germany, Italy, Mexico, China and Japan, each with its unique strengths, we offer our customers interconnect solutions that are truly Engineered for Life.

In addition to this truly global footprint, we offer highly specialized, segmented industry expertise. We have a proven track record as an industry leader in medical and industrial applications. This has equipped us with the knowledge needed to continue to produce the most advanced, resilient and reliable connectors for our customers' most challenging conditions.

Connecting the world's most important information with those who need it.

Drawing upon nearly 50 years of global presence in the medical industry, ITT Cannon represents a committed partner to medical equipment manufacturers, bringing connector solutions to the applications that help change lives every day.

The ITT Cannon difference

- Global capabilities & local support
- Proven application expertise
- A century of interconnect leadership
- A committed innovator & business partner

About ITT

ITT is a diversified leading manufacturer of highly engineered critical components and customized technology solutions for the energy, transportation and industrial markets. Building on its heritage of innovation, ITT partners with its customers to deliver enduring solutions to the key industries that underpin our modern way of life. Founded in 1920, ITT is headquartered in White Plains, N.Y., with employees in more than 35 countries and sales in a total of approximately 125 countries. For more information, visit www.itt.com.

cannon

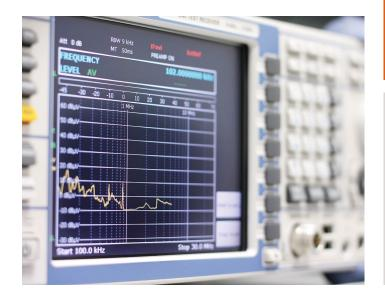
ITT Cannon Push Pull PL Series

The ITT Cannon PL Series of plastic push pull interconnects is a high quality, versatile and cost effective solution for challenging medical and industrial applications where miniaturized, lightweight and durable connectors are critical to operating performance.



ITT Cannon's PL Series is a 'Plastic Latching' push pull connector that delivers the ultimate in performance when it matters most. Available in 2 to 14 way variants, with durability in excess of 2,000 mating cycles and with 6 keying options and 7 color codings the PL Series is an extremely versatile solution for a wide variety of both disposable and reusable applications.

Cannon's integrated cable assembly solutions combined with intermateability with existing push pull industry solutions ensures the PL Series is the ultimate choice for today's critical applications.



Key features

- Innovative self-latching mechanism enables quick and simple mating & un-mating
- Medical grade quality lightweight and ruggedized
- 6 keying and 7 color coding options enables wide customization
- Available in 2 to 14 way variants
- Accommodates cable sizes ø 2.7 to 6.5 mm
- Fully sterilizable by gas or steam
- Value added cable assembly solutions available
- Intermateable with existing industry solutions

Applications

- Medical
 - Electrosurgery tools
 - ECG devices
 - Catheters
 - Sensors
- Industrial electronics
- Test and measurement



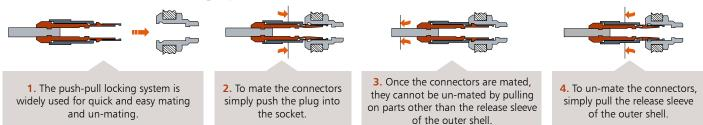
- Defibrillators
- > Dental tools

PL Series product overview

PL Series performance data

Operating temperature range	PSU: -50 to 150° C (Standard offering) PEI: -50 to 170° C (Contact ITT Cannon)	Ingress protection	IP50
Current rating	2 to 10A	Durability	In excess of 2,000 cycles
Insulation resistance	10 ¹² Ω	Sterilization capability	Can be sterilized by gas or steam
Voltage	0.6 to 1.2 kV rws	Certifications	UL Certified RoHS compliant

PL Series Push Pull latching system.



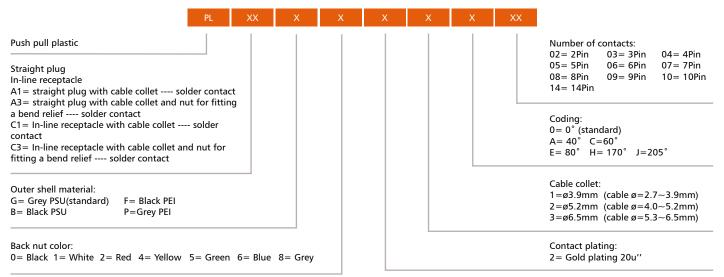
Exploded view of PL Series

Straight plug			*	600	
	Backnut	Cable Collet	Insulator & Contacts	Shell	
Straight plug with bend relief		Seo.		1	
	Bend Relief	Bend Relief for a Backnut	Cable Collet	Insulator & Contacts	Shell
Receptacle with back panel mounting	Ó		0		
	Hexagonal Nut	Shell	Front Nut		
In-line receptacle					
	Backnut	Cable Collet	Insulator & Contacts	Shell	
In-line receptacle with bend relief		60			
	Bend Relief	Bend Relief for a Backnut	Cable Collet	Insulator & Contacts	Shell

PL Series part number system

Straight plug and inline receptacle





For A3 and C3 the Back nut is only available in Grey (8)

For A3 and C3 type, please order bend relief separately.

Receptacle	XX	Х	Х	X	X	Х	XX	•
Push pull plastic Receptacle B1 = Receptacle with two nuts (back panel mounting)solder contact								Number of contacts: 02= 2Pin 03= 3Pin 04= 4Pin 05= 5Pin 06= 6Pin 07= 7Pin 08= 8Pin 09= 9Pin 10= 10Pin 14= 14Pin
B3= Receptacle with two nuts, (back panel mounting)with 90 degree PCB contact B4= Receptacle, front nut fixingsolder contact								Coding: $0 = 0^{\circ}$ (standard) $A = 40^{\circ} C = 60^{\circ}$ $E = 80^{\circ} H = 170^{\circ} J = 205$
Outer shell material: G= Grey PSU(standard) F= Black PEI B= Black PSU P=Grey PEI								Cable collet: 0= no cable collet
Front nut color: 0= Black 1= White 2= Red 4= Yellow 5= Green 6= Blue 8= Grey								Contact plating: 2= Gold plating 20u''

Bend relief

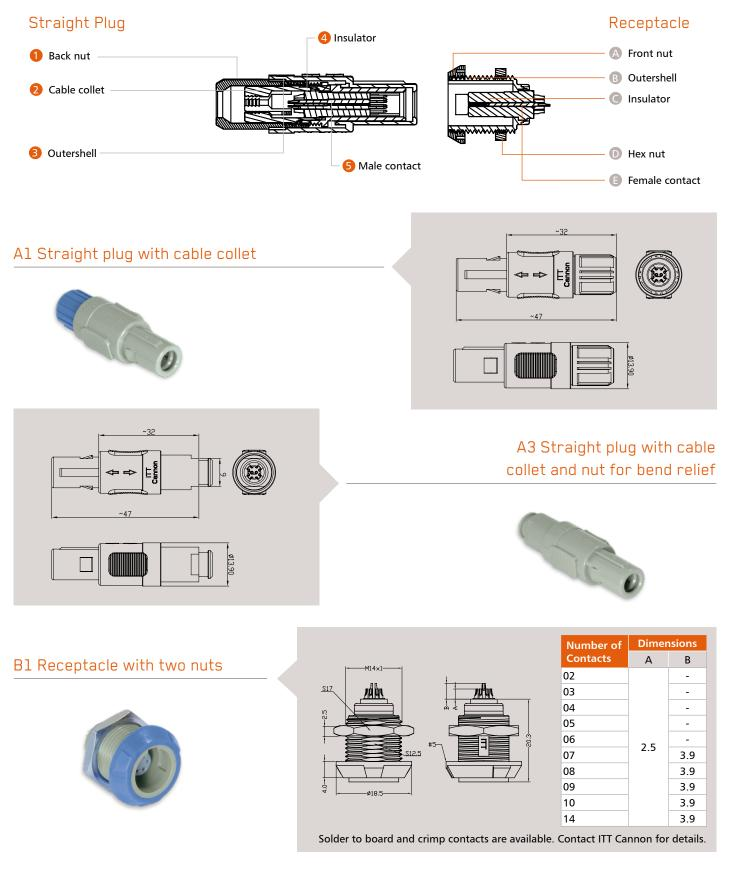
					PL	BR	Х	XXX0
Push pull	olastic							
Bend relie	f							
Color: 0= Black	2= Red	3= White	4= Yellow 5= Green	6= Blue	8= Gi	rey		

Cable n (mm)						
	Min	Max				
025	>2.5	3				
030	>3.0	3.5				
035	>3.5	4				
040	>4.0	4.5				
045	>4.5	5				
050	>5.0	5.5				
055	>5.5	6				
060	>6.0	6.5				



Dimensions shown in mm

PL Series straight plug and receptacles

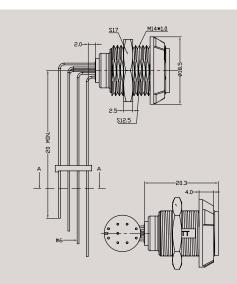


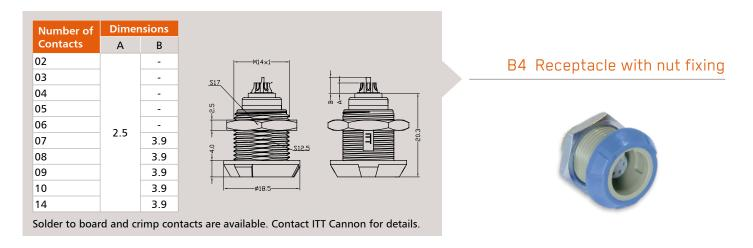
Dimensions shown in mm

PL Series receptacles

B3 Receptacle with 90° contacts

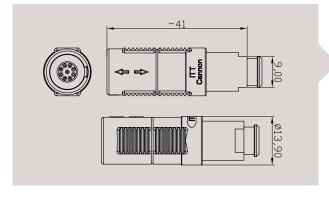




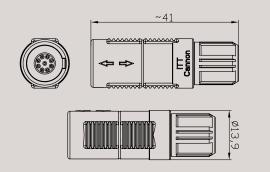


C1 In-line receptacle with with cable collet





Dimensions shown in mm



C3 In-line receptacle for bend relief





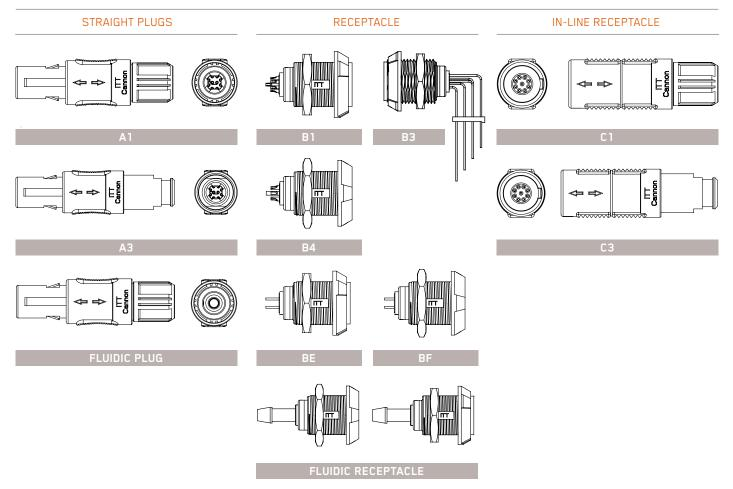
www.ittcannon.com

PL Series bend relief and housing models

Bend Relief

			AT THE		Part	Cable	e Ø (mm)
					Number	Min.	Max.
			A Day		025	>2.5	3.0
	C)		CABLE (030	>3.0	3.5
					035	>3.5	4.0
			hann l	A()	040	>4.0	4.5
Vaterial: silicone lemperature range	<u>∍</u> 200°C			MAL	045	>4.5	5.0
emperature range	2.50 200 2		30.00		050	>5.0	5.5
			ЩЦЦ, [°]		055	>5.5	6.0
					060	>6.0	6.5
						· · · · · · · · · · · · · · · · · · ·	
Colour Code	0	2	3	4	5	6	8
Colour	Black	Red	White	Yellow	Green	Blue	Grey

Housing Models



For fluidic, BE and BF options please contact ITT Cannon.

Dimensions shown in mm

8

PL Series product options

cannon

Insert Configurations

Number of contact	s	02	03	04	05	06	07	08	09	10	14
View from termination side	Male	8	63	O	63	600	(3)	63	(\mathfrak{O})	(\mathfrak{O})	
	Female	8	60	60		600	633	(33)			
Test voltage (kv rms)	I	1.2	1.2	1.2	1.05	1.05	1.05	1.05	0.85	0.85	0.6
Rated current		10	10	8	7	6	5	5	3	3	2
Creepage and cleara distance	nce (mm)	1.3	1.3	1.2	0.8	0.85	0.85	0.6	0.65	0.5	0.5
Max, AWG		20	20	22	22	26	26	26	28	28	28
Solder bucket Ø(mm)	1.1	1.1	0.85	0.85	0.65	0.65	0.65	0.45	0.45	0.45
Contact Ø(mm)		1.3	1.3	0.9	0.9	0.7	0.7	0.7	0.5	0.5	0.5

Alignment Key

Part Number						
CODING	0	А	С	E	Н	J
PLUG FRONT VIEW	0°	40°	60°	80°	1700	

Color Coding

Part Number						
		Fro	ont and back nut cold	ors		
0=Black	1=White	2=Red	4=Yellow	5=Green	6=Blue	8=Grey

Outer Shell Material

Part Number		
Material	PSU	PEI
Temperature	-50° / +150°C	-50° / +170°C
Part number	G=Grey PSU	F=Black PEI
	B=Black PSU	P=Grey PEI

Contact Diameter

Part Number
1=Ø1.3mm (only for 2; 3 pin)
2=Ø0.9mm (only for 4; 5 pin)
3=Ø0.7mm (only for 6; 7; 8 pin)
4=Ø0.5mm (only for 9; 10; 14pin)

Gold Plating

Part Number		
2=Gold plated 20u"		

Cable Collet

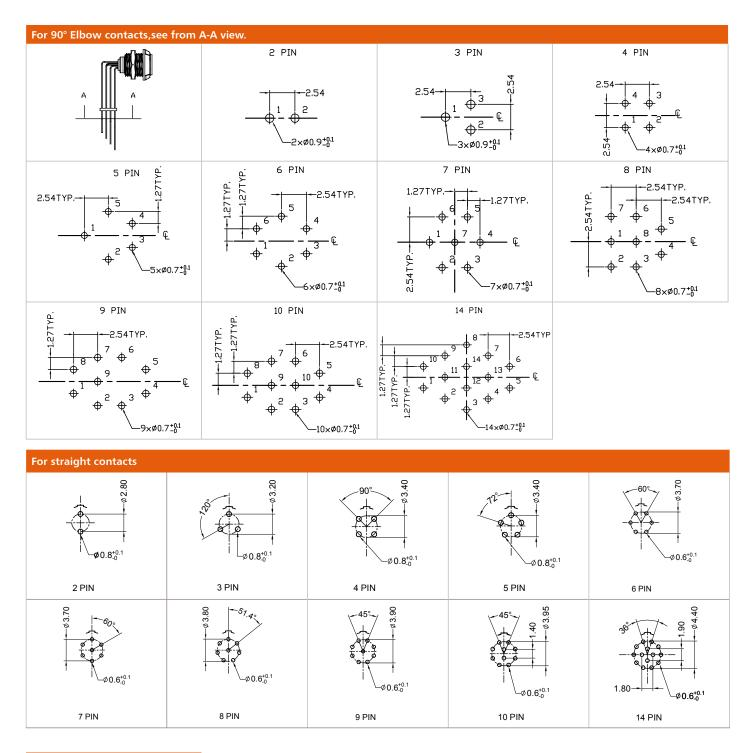
Part Number
1=Ø3.9mm (Cable Ø=2.7~3.9mm)
2=Ø5.2mm (Cable Ø=4.0~5.2mm)
3=Ø6.5mm (Cable Ø=5.3~6.5mm)
0=No cable collet (B type only)

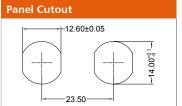


Dimensions shown in mm

www.ittcannon.com

PL Series PCB drilling detail





Dimensions shown in mm

Additional advanced, resilient and reliable solutions from ITT Cannon





The DL Series of Zero Insertion Force (ZIF) connectors are high performance, multiple-wire power and signal connectors with a minimum rated life of 10,000 mating cycles.



The miniaturized QLC series is a durable, highly reliable and easily assembled high pin count connector solution for today's portable medical and industrial applications.



DLP

The DLP series of connectors provide extremely reliable performance with minimized signal paths and crosstalk as the innovative design ensures receptacle contacts mate directly to the PCB.



Universal Contact

The UC series has a singular contact design which exhibits over 0.3N of force with only 0.1mm of deflection and provides the ultimate dry circuit pressure contact for commercial and handheld applications.



APD

APD is a full-plastic, proven bayonet series with IP69K sealing and color and mechanical coding that is an ideal solution for critical environments that require high sealing grades.



Customized Cable Assemblies

ITT Cannon has value added cable assembly capabilities at its global engineering centers and the proven expertise to partner with customers to develop specialized assemblies for any application.



Connect with your ITT Interconnect Solutions representative today or visit us at www.ittcannnon.com

Connect with the experts

ITT Interconnect Solutions is a world leader in the design and manufacture of highly engineered solutions for multiple end markets.



ENGINEERED FOR LIFE

North America

56 Technology Drive Irvine, CA 92618

100 New Wood Road Watertown, CT 06795 Phone +1.800.854.3028 Phone: +1.860.274.9681

Europe Italy Corso Europa 41/43 I - 20020 Lainate (MI) Italy Phone: +39.02938721

Germany Cannonstrasse 1 D - 71384 Weinstadt, Germany Phone: +49.7151.699.0

Asia

Hong Kong Units 2405-6, 24/F, ING Tower 308 Des Voeux Road Central, Hong Kong Phone: +852.2732.2720

The "ITT Engineered Blocks" symbol, "Engineered for life", "ITT", "Veam" and "Cannon" are registered trademarks of ITT Corporation. Specification and other data are based on information available at the time of printing, and are subject to change without notice.