

General Description

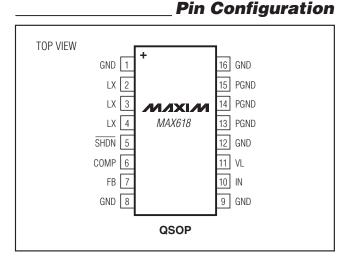
Applications

The MAX618 CMOS, PWM, step-up DC-DC converter generates output voltages up to 28V and accepts inputs from +3V to +28V. An internal 2A, 0.3Ω switch eliminates the need for external power MOSFETs while supplying output currents up to 500mA or more. A PWM control scheme combined with Idle ModeTM operation at light loads minimizes noise and ripple while maximizing efficiency over a wide load range. No-load operating current is 500µA, which allows efficiency up to 93%.

A fast 250kHz switching frequency allows the use of small surface-mount inductors and capacitors. A shutdown mode extends battery life when the device is not in use. Adaptive slope compensation allows the MAX618 to accommodate a wide range of input and output voltages with a simple, single compensation capacitor.

The MAX618 is available in a thermally enhanced 16pin QSOP package that is the same size as an industrystandard 8-pin SO but dissipates up to 1W. An evaluation kit (MAX618EVKIT) is available to help speed designs.

> Automotive-Powered DC-DC Converters Industrial +24V and +28V Systems LCD Displays Palmtop Computers



Idle Mode is a trademark of Maxim Integrated Products, Inc.

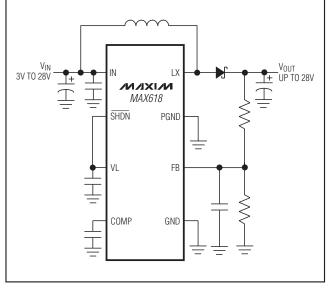
Features

- Adjustable Output Voltage Up to +28V
- Up to 93% Efficiency
- Wide Input Voltage Range (+3V to +28V)
- Up to 500mA Output Current at +12V
- ♦ 500µA Quiescent Supply Current
- ♦ 3µA Shutdown Current
- ♦ 250kHz Switching Frequency
- Small 1W, 16-Pin QSOP Package

Ordering Information

PART	TEMP. RANGE	PIN-PACKAGE
MAX618EEE+	-40°C to +85°C	16 QSOP
+Denotes a lead(P	b)-free/RoHS-complian	nt package

_Typical Operating Circuit



_ Maxim Integrated Products 1

For pricing, delivery, and ordering information, please contact Maxim Direct at 1-888-629-4642, or visit Maxim's website at www.maxim-ic.com.

ABSOLUTE MAXIMUM RATINGS

IN to GND	0.3V to +30V
LX to GND	0.3V to +30V
VL to GND	0.3V to +6V
SHDN, COMP, FB to GND	0.3V to (VL + 0.3V)
PGND to GND	±0.3V
Continuous Power Dissipation ($T_A = +70^{\circ}$	C) (Note 1)
16-Pin QSOP (derate 15mW/°C above -	+70°C)1W

Operating Temperature Range	40°C to +85°C
Junction Temperature	+150°C
Storage Temperature Range	65°C to +150°C
Soldering Temperature (reflow)	+260°C

Note 1: With part mounted on 0.9 in.² of copper.

Stresses beyond those listed under "Absolute Maximum Ratings" may cause permanent damage to the device. These are stress ratings only, and functional operation of the device at these or any other conditions beyond those indicated in the operational sections of the specifications is not implied. Exposure to absolute maximum rating conditions for extended periods may affect device reliability.

ELECTRICAL CHARACTERISTICS

 $(V_{IN} = +6V, PGND = GND, C_{VL} = 4.7\mu F, T_A = 0^{\circ}C \text{ to } +85^{\circ}C, \text{ unless otherwise noted. Typical values are at T_A = +25^{\circ}C.)$

PARAMETER	SYMBOL	CONDITIONS	MIN	TYP	MAX	UNITS
Input Voltage	Vin		3		28	V
Supply Current, No Load	lin	$V_{IN} = 3V$ to 28V, $V_{FB} = 1.6V$, $\overline{SHDN} = VL$		500	700	μA
Supply Current, Full Load, VL Connected to IN	liN	$V_{IN} = 3V$ to 5.5V, $V_{FB} = 1.4V$, $\overline{SHDN} = VL = IN$		5	6.5	mA
Supply Current, Full Load	I _{IN}	V_{IN} = 3.4V to 28V, V_{FB} = 1.4V, \overline{SHDN} = VL, V_{VL} < V_{IN}		2.5	3.5	mA
Shutdown Supply Current	lin	$V_{IN} = 28V, V_{FB} = 1.6V, \overline{SHDN} = GND$		3	8	μA
VL Output Voltage	V _{VL}	V _{IN} = 3.5V or 28V, no load	2.9	3.05	3.2	V
VL Load Regulation	ΔV _{VL}	$I_{LOAD} = 0$ to 2mA, $V_{FB} = 1.6V$		25	40	mV
VL Undervoltage Lockout		Rising edge, 1% hysteresis	2.58	2.7	2.8	V
FB Set Voltage	VFB		1.47	1.5	1.53	V
FB Input Bias Current	IFB	V _{FB} = 1.6V		1	50	nA
Line Regulation	Δνουτ	$V_{IN} = 3V$ to 6V, $V_{OUT} = 12V$		0.01	0.08	%/V
Load Regulation	ΔV _{OUT}	$V_{OUT} = 12V$, $I_{LOAD} = 10mA$ to 500mA		0.2		%
LX Voltage	VLX				28	V
LX Switch Current Limit	ILXON	PWM mode	1.7	2.2	2.7	А
Idle Mode Current-Limit Threshold			0.25	0.35	0.45	А
LX On-Resistance	RLXON			0.3	0.6	Ω
LX Leakage Current	ILXOFF	$V_{LX} = 28V$		0.02	10	μΑ
COMP Maximum Output Current	ICOMP	FB = GND	100	200		μA
COMP Current vs. FB Voltage Transconductance		$\Delta FB = 0.1V$	0.8	1		mmho
SHDN Input Logic Low	VIL				0.8	V
SHDN Input Logic High	VIH		2.0			V
Shutdown Input Current		$\overline{\text{SHDN}} = \text{GND or VL}$			1	μΑ
Switching Frequency	f		200	250	300	kHz
Maximum Duty Cycle	DC		90	95		%

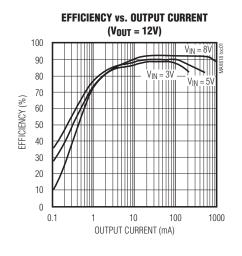
ELECTRICAL CHARACTERISTICS

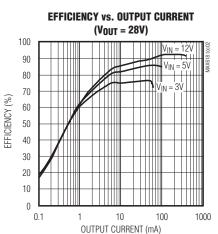
(V_{IN} = +6V, PGND = GND, C_{VL} = 4.7µF, **T_A = -40°C to +85°C**, unless otherwise noted.) (Note 2)

PARAMETER	SYMBOL	CONDITIONS	MIN	TYP	MAX	UNITS
Input Voltage	VIN		3		28	V
Supply Current, No Load	liN	$V_{IN} = 3V$ to 28V, $V_{FB} = 1.6V$, $\overline{SHDN} = VL$			800	μA
Supply Current, Full Load, VL Connected to IN	I _{IN}	$V_{IN} = 3V$ to 5.5, $V_{FB} = 1.4V$, $\overline{SHDN} = VL = IN$			7.5	mA
Supply Current, Full Load	l _{IN}	V_{IN} = 3.4V to 28V, V_{FB} = 1.4V, \overline{SHDN} = VL, VL < V_{IN}			4	mA
Supply Current Shutdown	IIN	$V_{IN} = 28V, V_{FB} = 1.6V, \overline{SHDN} = GND$			10	μA
VL Output Voltage	V _{VL}	V _{IN} = 3.5V or 28V, no load	2.85		3.3	V
VL Undervoltage Lockout	V _{VL}	Rising edge, 1% hysteresis	2.55		2.85	V
FB Set Voltage	VFB		1.455		1.545	V
LX Voltage Range	VLXON				28	V
LX Switch Current Limit	ILXON	PWM mode	1.4		3	А
LX On-Resistance	R _{LXON}				0.6	Ω
Switching Frequency	f		188		312	kHz

Note 2: Specifications to -40°C are guaranteed by design, not production tested.

(Circuit of Figure 1, $T_A = +25^{\circ}C$.)





Typical Operating Characteristics

MAX618

Typical Operating Characteristics (continued) (Circuit of Figure 1, $T_A = +25^{\circ}C$.) **NO-LOAD SUPPLY CURRENT** SHUTDOWN CURRENT vs. INPUT VOLTAGE **SUPPLY CURRENT vs. TEMPERATURE** vs. SUPPLY VOLTAGE 700 0.65 4.0 $V_{IN} = 3V$ 650 3.5 0.60 3.0 2.5 2.0 1.5 1.0 600 SUPPLY CURRENT (µA) (mA) 550 SUPPLY CIRRENT 0.55 $V_{IN} = 5V$ 500 V_{IN} = 8V 0.50 450 400 1.0 0.45 0.5 350 INCLUDES CAPACITOR LEAKAGE CURRENT 0.40 0 300 0 5 10 20 25 30 -50 -30 -10 10 30 50 70 90 110 2 7 12 22 27 32 15 17 TEMPERATURE (°C) INPUT VOLTAGE (V) SUPPLY VOLTAGE (V) **HEAVY-LOAD SWITCHING MEDIUM-LOAD SWITCHING** WAVEFORMS LINE-TRANSIENT RESPONSE WAVEFORMS MAX618 toc07 MAX618 to V_{OUT} (50mV/div) (1A/div) (1A/div) VL Vi (10V/div) (10V/div 6V V_{OUT} (100mV/div) Vou VII (100mV) (5V/div 3V (vib 2µs/div 2ms/div 2µs/div $V_{IN} = 5V, V_{OUT} = 12V, I_{OUT} = 500 mA$ $I_{OUT} = 200 \text{mA}, V_{OUT} = 12 \text{V}$ $V_{IN} = 5V, V_{OUT} = 12V, I_{OUT} = 200mA$ **MAXIMUM OUTPUT CURRENT** SHUTDOWN RESPONSE LOAD-TRANSIENT RESPONSE vs. INPUT VOLTAGE X618 toc1 1.6 $\dot{V}_{OUT} = 12V$ VOUT SHDN 1.4 (200mV/div) MAXIMUM OUTPUT CURRENT (A) (2V/div) N 1.2 1.0 12V 0.8 I_{OUT} (100mA/div) 0.6 VOUT 0.4 (2V/div) 0.2 5\ 0 500µs/div 5ms/div 3 4 5 6 7 8 9 10 11 12 2 INPUT VOLTAGE (V)

 $V_{IN}=5V,\,V_{OUT}=12V,\,I_{LOAD}=500mA$

MIXIM

4

 $V_{IN} = 5V, V_{OUT} = 12V$

MAX618

Pin Description

PIN	NAME	FUNCTION
1, 8, 9, 12, 16	GND	Ground
2, 3, 4	LX	Drain of internal N-channel switch. Connect the inductor between IN and LX.
5	SHDN	Shutdown Input. A logic low puts the MAX618 in shutdown mode and reduces supply current to 3μ A. SHDN must not exceed VL. In shutdown, the output falls to V _{IN} less one diode drop.
6	COMP	Compensation Input. Bypass to GND with the capacitance value shown in Table 2.
7	FB	Feedback Input. Connect a resistor-divider network to set V _{OUT} . FB threshold is 1.5V.
10	IN	LDO Regulator Supply Input. IN accepts inputs up to +28V. Bypass to GND with a 1µF ceramic capacitor as close to pins 10 and 12 as possible.
11	VL	Internal 3.1V LDO Regulator Output. Bypass to GND with a 4.7µF capacitor.
13, 14, 15	PGND	Power Ground, source of internal N-channel switch

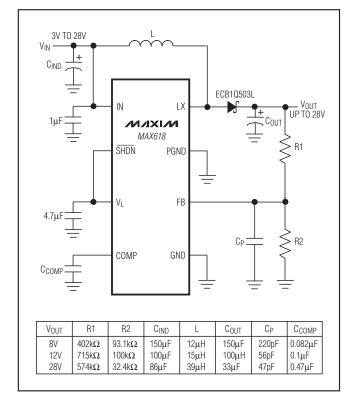


Figure 1. Single-Supply Operation

Detailed Description

The MAX618 pulse-width modulation (PWM) DC-DC converter with an internal 28V switch operates in a wide range of DC-DC conversion applications including boost, SEPIC, and flyback configurations. The MAX618 uses fixed-frequency PWM operation and Maxim's proprietary Idle Mode control to optimize efficiency over a wide range of loads. It also features a shutdown mode to minimize quiescent current when not in operation.

PWM Control Scheme and Idle Mode Operation

The MAX618 combines continuous-conduction PWM operation at medium to high loads and Idle Mode operation at light loads to provide high efficiency over a wide range of load conditions. The MAX618 control scheme actively monitors the output current and automatically switches between PWM and Idle Mode to optimize efficiency and load regulation. Figure 2 shows a functional diagram of the MAX618's control scheme.

The MAX618 normally operates in low-noise, continuous-conduction PWM mode, switching at 250kHz. In PWM mode, the internal MOSFET switch turns on with each clock pulse. It remains on until either the error comparator trips or the inductor current reaches the 2A switch-current limit. The error comparator compares the feedback-error signal, current-sense signal, and slopecompensation signal in one circuit block. When the switch turns off, energy transfers from the inductor to

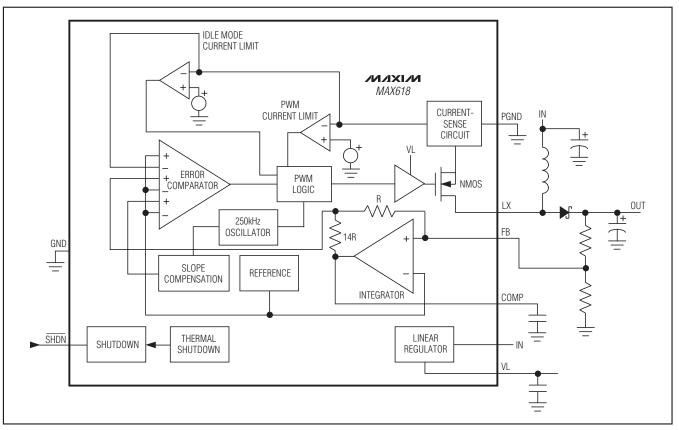


Figure 2. Functional Diagram

the output capacitor. Output current is limited by the 2A MOSFET current limit and the MAX618's package power-dissipation limit. See the *Maximum Output Current* section for details.

In Idle Mode, the MAX618 improves light-load efficiency by reducing inductor current and skipping cycles to reduce the losses in the internal switch, diode, and inductor. In this mode, a switching cycle initiates only when the error comparator senses that the output voltage is about to drop out of regulation. When this occurs, the NMOS switch turns on and remains on until the inductor current exceeds the nominal 350mA Idle Mode current limit.

Refer to Table 1 for an estimate of load currents at which the MAX618 transitions between PWM and Idle Mode.

Compensation Scheme

Although the higher loop gain of voltage-controlled architectures tends to provide tighter load regulation, current-controlled architectures are generally easier to compensate over wide input and output voltage ranges. The MAX618 uses both control schemes in parallel: the dominant, low-frequency components of the error signal are tightly regulated with a voltage-control loop, while a current-control loop improves stability at higher frequencies. Compensation is achieved through the selection of the output capacitor (C_{OUT}), the integrator capacitor (C_{COMP}), and the pole capacitor (C_P) from FB to GND. Cp cancels the zero formed by C_{OUT} and its ESR. Refer to the *Capacitor Selection* section for guidance on selecting these capacitors.

VL Low-Dropout Regulator

The MAX618 contains a 3.1V low-dropout linear regulator to power internal circuitry. The regulator's input is IN and its output is VL. The IN to VL dropout voltage is 100mV, so that when IN is less than 3.2V, VL is typically 100mV below IN. The MAX618 still operates when the LDO is in dropout, as long as VL remains above the 2.7V undervoltage lockout. Bypass VL with a 4.7μ F ceramic capacitor placed as close to the VL and GND pins as possible.



													Vour												
⊥ ≥	4	5	9	~	8	6	10	Ξ	42	13	14		16	17	18	19	20	21	22	23	24	25	26	27	38
m	0.20	0.20	0.18	0.15	0.12	0.10	0.09	0.08	0.07	0.06	0.05	0.04	0.04	0.04	0.03	0.03	0.03	0.03	0.03	0.02	0.02	0.02	0.02	0.02	0.02
4		0.18	0.21	0.20	0.17	0.15		0.12	0.10	60.0	0.08	0.07		0.06	0.05	0.05	0.04		0.04		0.03			0.03	0.03
£			0.16	0.20	0.21	0.19	0.17	0.16	0.14	0.13	0.11	0.10	0.09	0.09	0.08	0.07	0.07	0.06	0.06	0.05	0.05	0.04	0.04	0.04	0.04
9				0.15	0.20	0.21	0.20		0.18	0.16	0.15	0.13	0.12	0.11 0.10		0.10	0.09		0.08	0.07	0.07	0.06	0.06	0.05	0.05
7					0.17	0.19	0.21	0.21	0.20	0.19	0.17	0.16	0.15	0.14	0.13	0.12	0.11		0.10	0.09	0.08	0.08	0.07	0.07	0.07
8						0.19	0.18	0.20	0.21	0.20	0.20 0.19		0.17	0.16	0.15	0.14	0.13	0.13	0.12	0.11	0.10	0.10	0.09	60.0	0.08
<u>о</u>							0.20			0.21	0.21 0.20	0.20		0.18	0.18	0.17 0.16	0.16		0.14	0.13	0.12	0.12	0.11	0.10	0.10
10								0.21	0.16	0.19	0.20	0.21	0.21	0.20	0.19	0.18	0.17	0.17	0.16	0.15	0.14	0.13	0.13	0.12	0.11
11									0.22	0.15	0.19	0.20		0.21		0.20	0.19		0.17	0.17			0.14	0.14	0.13
12										0.23	0.15	0.18	0.20	0.21	0.21	0.21	0.20	0.20	0.19	0.18	0.18	0.17	0.16	0.15	0.15
13											0.24	0.16	0.17	0.19	0.20	0.21	0.21	0.20	0.20	0.19	0.19	0.18	0.17	0.17	0.16
14												0.25	0.17	0.17	0.19	0.20	0.20 0.21	0.21	0.21	0.20	0.20	0.19	0.19	0.18	0.17
15													0.25	0.18	0.16	0.18	0.20	0.20	0.21	0.21 0.21	0.21	0.20	0.20	0.19	0.19
16														0.26	0.19	0.16	0.18	0.19	0.20	0.21	0.21		0.20	0.20	0.20
17															0.26	0.20	0.15	0.17	0.19	0.20	0.20	0.21	0.21	0.21	0.20
18																0.27	0.20		0.17	0.19		0.20	0.21	0.21	0.21
19																	0.27	0.21	0.16	0.17	0.18	0.19	0.20	0.21	0.21
20																		0.27	0.21 0.17	0.17	0.16	0.18	0.19	0.20	0.20
21																			0.28	0.22	0.17	0.16	0.18	0.19	0.20
22																				0.28	0.22	0.18	0.15	0.17	0.19
23																					0.28	0.23	0.18	0.15	0.17
24																						0.28	0.23	0.19	0.15
25																							0.29 (0.24	0.19
26																							-	0.29	0.24
27																									

Table 1. PWM/Idle-Mode Transition Load Current (Inut in Amps) vs. Input and Output Voltage

VL can be overdriven by an external supply between 2.7V and 5.5V. In systems with +3.3V or +5V logic power supplies available, improve efficiency by powering VL and VIN directly from the logic supply as shown in Figure 3.

Operating Configurations

The MAX618 can be connected in one of three configurations described in Table 2 and shown in Figures 1, 3, and 4. The VL linear regulator allows operation from a single supply between +3V and +28V as shown in Figure 1.

Table 2. Input Configurations

The circuit in Figure 3 allows a logic supply to power the MAX618 while using a separate source for DC-DC conversion power (inductor voltage). The logic supply (between 2.7V and 5.5V) connects to VL and IN. VL = IN; voltages of 3.3V or more improve efficiency by providing greater gate drive for the internal MOSFET.

The circuit in Figure 4 allows separate supplies to power IN and the inductor voltage. It differs from the connection in Figure 3 in that the MAX618 chip supply is not limited to 5.5V.

CIRCUIT	CONNECTION	V _{IN} RANGE	INDUCTOR VOLTAGE	BENEFITS/COMMENTS
Figure 1	Input voltage connects to IN and inductor.	3V to V _{OUT} (up to 28V)	VIN	 Single-supply operation. SHDN must be connected to or pulled up to VL. On/off control requires an open-drain or open-collector connection to SHDN.
Figure 3	IN and VL connect together. Inductor volt- age supplied by a separate source.	2.7V to 5.5V	0 to V _{OUT} (up to 28V)	 Increased efficiency. SHDN can be driven by logic powered from the supply connected to IN and VL, or can be connected to or pulled up to VL. Input power source (inductor voltage) is separate from the MAX618's bias (V_{IN} = VL) and can be less than or greater than V_{IN}.
Figure 4	IN and inductor volt- age supplied by sepa- rate sources.	3V to 28V	0 to V _{OUT} (up to 28V)	 Input power source (inductor voltage) is separate from the MAX618's bias (V_{IN}) and can be less than or greater than V_{IN}. SHDN must be connected to or pulled up to VL. On/off control requires an open-drain or open-collector connection to SHDN.

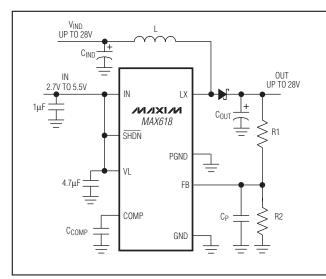


Figure 3. Dual-Supply Operation ($V_{IN} = 2.7V$ to 5.5V)

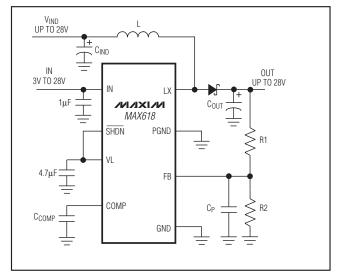


Figure 4. Dual-Supply Operation ($V_{IN} = 3V$ to 28V)



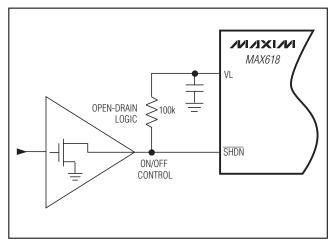


Figure 5. Adding On/Off Control to Circuit of Figure 1 or 4

Shutdown Mode

In shutdown mode ($\overline{SHDN} = 0$), the MAX618's feedback and control circuit, reference, and internal biasing circuitry turn off and reduce the IN supply current to $3\mu A$ ($10\mu A$ max). When in shutdown, a current path remains from the input to the output through the external inductor and diode. Consequently, the output falls to V_{IN} less one diode drop in shutdown.

SHDN may not exceed VL. For always-on operation, connect SHDN to VL. To add on/off control to the circuit of Figure 1 or 4, pull SHDN to VL with a resistor (10kΩ to 100kΩ) and drive SHDN with an open-drain logic gate or switch as shown in Figure 5. Alternatively, the circuit of Figure 3 allows direct SHDN drive by any logic-level gate powered from the same supply that powers VL and IN, as shown in Figure 6.

Design Procedure

The MAX618 operates in a number of DC-DC converter configurations including step-up, SEPIC, and flyback. The following design discussion is limited to step-up converters.

Setting the Output Voltage

Two external resistors (R1 and R2) set the output voltage. First, select a value for R2 between $10k\Omega$ and $200k\Omega$. Calculate R1 with:

$$R1 = R2\left(\frac{V_{OUT}}{V_{FB}} - 1\right)$$

where VFB is 1.5V.

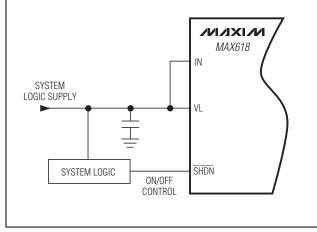


Figure 6. Adding On/Off Control to Circuit of Figure 3

Determining the Inductor Value

The MAX618's high switching frequency allows the use of a small value inductor. The recommended inductor value is proportional to the output voltage and is given by the following:

$$L = \frac{V_{OUT}}{7 \cdot 10^5}$$

After solving for the above equation, round down as necessary to select a standard inductor value.

When selecting an inductor, choose one rated to 250kHz, with a saturation current exceeding the peak inductor current, and with a DC resistance under 200m Ω . Ferrite core or equivalent inductors are generally appropriate (see MAX618 EV kit data sheet). Calculate the peak inductor current with the following equation:

$$I_{LX(PEAK)} = I_{OUT} \frac{V_{OUT}}{V_{IN}} + 2\mu s \left(\frac{V_{IN}}{L}\right) \left(\frac{(V_{OUT} - V_{IN})}{V_{OUT}}\right)$$

Note that the peak inductor current is internally limited to 2A.

Diode Selection

The MAX618's high switching frequency demands a high-speed rectifier. Schottky diodes are preferred for most applications because of their fast recovery time and low forward voltage. Make sure that the diode's peak current rating exceeds the 2A peak switch current, and that its breakdown voltage exceeds the output voltage.

Maximum Output Current

The MAX618's 2.2A LX current limit determines the output power that can be supplied for most applications. In some cases, particularly when the input voltage is low, output power is sometimes restricted by package dissipation limits. The MAX618 is protected by a thermal shutdown circuit that turns off the switch when the die temperature exceeds +150°C. When the device cools by 10°C, the switch is enabled again. Table 3 details output current with a variety of input and output voltages. Each listing in Table 3 is either the limit set by an LX current limit or by package dissipation at +85°C ambient, whichever is lower. The values in Table 3 assume a 40m Ω inductor resistance.

Capacitor Selection

Input Capacitors

The input bypass capacitor, C_{IND} , reduces the input ripple created by the boost configuration. High-impedance sources require high C_{IND} values. However, 68μ F is generally adequate for input currents up to 2A. Low ESR capacitors are recommended because they will decrease the ripple created on the input and improve efficiency. Capacitors with ESR below 0.3Ω are generally appropriate.

In addition to the input bypass capacitor, bypass IN with a 1µF ceramic capacitor placed as close to the IN and GND pins as possible. Bypass VL with a 4.7μ F ceramic capacitor placed as close to the VL and GND pins as possible.

 $\label{eq:constraint} \begin{array}{c} \textit{Output Capacitor} \\ \textit{Use Table 4 to find the minimum output capacitance} \\ \textit{necessary to ensure stable operation. In addition,} \\ \textit{choose an output capacitor with low ESR to reduce the} \\ \textit{output ripple. The dominant component of output ripple} \\ \textit{is the product of the peak-to-peak inductor ripple current and the ESR of the output capacitor. ESR below 50m\Omega generates acceptable levels of output ripple for most applications.} \end{array}$

Integrator Capacitor

The compensation capacitor (C_{COMP}) sets the dominant pole in the MAX618's transfer function. The proper compensation capacitance depends upon output capacitance. Table 5 shows the capacitance value needed for the output capacitances specified in Table 4. However, if a different output capacitor is used (e.g., a standard value), then recalculate the value of capacitance needed for the integrator capacitor with the following formula: $C_{COMP} = \frac{C_{COMP}(Table 5) \cdot C_{OUT}}{C_{OUT}(Table 4)}$

Pole Compensation Capacitor

The pole capacitor (C_P) cancels the unwanted zero introduced by C_{OUT} 's ESR, and thereby ensures stability in PWM operation. The exact value of the pole capacitor is not critical, but it should be near the value calculated by the following equation:

$$C_{\mathsf{P}} = \frac{\mathsf{R}_{\mathsf{ESR}} \cdot \mathsf{C}_{\mathsf{OUT}}(\mathsf{R1} + \mathsf{R2})}{\mathsf{R1} \cdot \mathsf{R2}}$$

where RESR is COUT'S ESR.

Layout Considerations

Proper PC board layout is essential due to high current levels and fast switching waveforms that radiate noise. Use the MAX618 evaluation kit or equivalent PC layout to perform initial prototyping. Breadboards, wire-wrap, and proto-boards are not recommended when prototyping switching regulators.

It is important to connect the GND pin, the input bypass capacitor ground lead, and the output filter capacitor ground lead to a single point to minimize ground noise and improve regulation. Also, minimize lead lengths to reduce stray capacitance, trace resistance, and radiated noise, with preference given to the feedback circuit, the ground circuit, and LX. Place the feedback resistors as close to the FB pin as possible. Place a 1 μ F input bypass capacitor as close as possible to IN and GND.

Refer to the MAX618 evaluation kit for an example of proper board layout.

Chip Information

PROCESS: BICMOS

Package Information

For the latest package outline information and land patterns, go to <u>www.maxim-ic.com/packages</u>. Note that a "+", "#", or "-" in the package code indicates RoHS status only. Package drawings may show a different suffix character, but the drawing pertains to the package regardless of RoHS status.

PACKAGE TYPE	PACKAGE CODE	DOCUMENT NO.
16 QSOP	EF16+8F	<u>21-0055</u>

									Vour				Vour	,											
2	4	S	9	7	ω	6	10	-	12	13	14	15	16	17	18	19	20	21	22	23	24	25	26	27	28
m	0.77	0.59	0.49	0.41	0.34	0.29	0.25	0.22	0.20	0.18	0.17	0.15	0.14	0.13	0.12	0.12	0.11	0.10	0.10	0.09	0.09	0.08	0.08	0.08	0.07
4		0.96	0.76	0.64		0.49	0.43	0.38	0.34	0.31	0.28	0.26	0.24	0.22	0.21	0.19	0.18	0.17	0.16	0.16	0.15	0.14	0.14	0.13	0.12
S			1.09	0.89	0.76	0.67		0.54	0.50	0.45	0.41	0.37	0.34		0.30		0.26	0.25	0.23	0.22	0.21	0.20	0.19	0.18	0.18
9				1.18		0.85	0.76	0.68	0.63			0.50	0.46	0.42	0.39	0.37	0.34	0.32	0.31	0.29	0.28	0.26	0.25	0.24	0.23
7					1.26		0.93	0.83	0.76			0.60	0.57	0.53	0.50		0.43	0.41	0.38	0.36	0.35	0.33	0.31	0.30	0.29
ω						1.32	1.13	1.00	06.0	0.82	0.76	0.71	0.66		0.59	0.56	0.53	0.50	0.47	0.44	0.42	0.40	0.38	0.36	0.35
о							1.37	1.19			0.88	0.81	0.76	0.71	0.67					0.53			0.45	0.43	0.41
10												0.93	0.86									0.55	0.52	0.50	0.47
11									1.44	1.28	1.15	1.05	0.97	0.91	0.85	0.80	0.76	0.72	0.69	0.66	0.63	0.61	0.58	0.56	0.54
12										1.47	1.31	1.19	1.10	1.02			0.84	0.80				0.67	0.64	0.62	0.60
13											1.49	1.34	1.23								0.76	0.73	0.70	0.67	0.65
14												1.52	1.37	1.26	1.16			0.96		0.87	0.83	0.79	0.76	0.73	0.71
15													1.53	1.40	1.29	1.19	1.12					0.86	0.82	0.79	0.76
16														1.55	1.42	1.31	1.22	1.14	1.08	1.02	0.97	0.93	0.89	0.85	0.82
17															1.57	1.44	1.33	1.25	1.17	1.11	1.05	1.00	0.95	0.91	0.88
18																			1.27		1.13	1.07	1.02	0.98	0.94
19																	1.59	1.47	1.37	1.29	1.22	1.15	1.10	1.05	1.00
20																		1.60	1.49	1.39	1.31	1.24	1.18	1.12	1.07
21																			1.61	1.50	1.41	1.33	1.26	1.20	1.14
22																				1.62	1.51	1.42	1.35	1.28	1.22
23																						1.53	1.44	1.36	1.29
24																						1.64	1.54	1.45	1.38
25																							1.64	1.55	1.46
26																								1.65	1.56
27																									1.66

Table 3. Typical Output Current vs. Input and Output Voltages

MAX618

ιF)	
ability (µ	
m COUT for Stabi	
un Cou	
Minimu	
Table 4.	

| 28 | 9 | 13 | 15 | 17
 | 19

 | 20

 | 2
 | 23 | 24
 | 28 | 38 | 26 | 27 | 27 | 8 | 28
 | 20
 | 29 | ဗ
 | 31 | 91 | 32 | 32 | 33 | B |
|----|--|---|---
--

--
--
--

--
---|--
--
---|--|--|--|--|--|--
--
--
--
--------------------------------|---|---|---|---|---|---|---|---|
| 27 | ÷ | 14 | 16 | 18
 | 20

 | 21

 | 23
 | 24 | 25
 | 26 | 27 | 27 | 28 | 29 | 29 | 30
 | 30
 | 31 | 32
 | 32 | 33 | 33 | 34 | 34 | |
| 26 | 12 | 15 | 17 | 19
 | 21

 | 22

 | 24
 | 25 | 26
 | 27 | 28 | 29 | 29 | 30 | 31 | 31
 | 32
 | 33 | 33
 | 34 | 34 | 35 | 35 | | |
| 25 | 12 | 15 | 18 | 20
 | 22

 | 24

 | 25
 | 27 | 28
 | 29 | 29 | 30 | 31 | 32 | 32 | 33
 | 34
 | 34 | 35
 | 36 | 36 | 37 | | | |
| 24 | 13 | 16 | 19 | 21
 | 23

 | 25

 | 27
 | 28 | 29
 | 30 | 31 | 32 | 33 | 33 | 34 | 35
 | 36
 | 36 | 37
 | 38 | 38
38 | | | | |
| 23 | 14 | 17 | 20 | 23
 | 25

 | 27

 | 29
 | 30 | 31
 | 32 | 33 | 34 | 35 | 35 | 36 | 37
 | 38
88
 | 38
38 | 39
 | 40 | | | | | |
| 22 | 15 | 18 | 21 | 24
 | 26

 | 29

 | 30
 | 32 | 33
 | 34 | 35 | 36 | 37 | 37 | 38
38 | 39
 | 40
 | 41 | 42
 | | | | | | |
| 21 | 15 | 20 | 23 | 26
 | 28

 | 31

 | 32
 | 34 | 35
 | 36 | 37 | 38
8 | 39 | 40 | 41 | 42
 | 43
 | 43 |
 | | | | | | |
| 20 | 17 | 21 | 25 | 28
 | 30

 | 33

 | 34
 | 36 | 37
 | 38 | 39 | 40 | 42 | 43 | 44 | 45
 | 46
 | |
 | | | | | | |
| 19 | 18 | 23 | 26 | 30
 | 33

 | 35

 | 37
 | 38
88 | 40
 | 41 | 42 | 43 | 44 | 46 | 47 | 48
 |
 | |
 | | | | | | |
| 18 | 19 | | |
 |

 |

 |
 | |
 | | 45 | | | 49 | 50 |
 |
 | |
 | | | | | | |
| 17 | 21 | | |
 |

 |

 |
 | |
 | | | | | | |
 |
 | |
 | | | | | | |
| | | | |
 |

 |

 |
 | |
 | | | | | | |
 |
 | |
 | | | | | | |
| | | | |
 |

 |

 |
 | |
 | | | | | | |
 |
 | |
 | | | | | | |
| | | | |
 |

 |

 |
 | |
 | | | | | | |
 |
 | |
 | | | | | | |
| | | | |
 |

 |

 |
 | |
 | | | | | | |
 |
 | |
 | | | | | | |
| 12 | | | |
 |

 |

 |
 | |
 | | | | | | |
 |
 | |
 | | | | | | |
| 1 | | | |
 |

 |

 |
 | | -
 | | | | | | |
 |
 | |
 | | | | | | |
| | | | |
 |

 |

 |
 | |
 | | | | | | |
 |
 | |
 | | | | | | |
| ර | | | |
 |

 |

 |
 | |
 | | | | | | |
 |
 | |
 | | | | | | |
| 8 | | | |
 |

 |

 |
 | |
 | | | | | | |
 |
 | |
 | | | | | - | |
| 2 | | | |
 | 7

 |

 |
 | |
 | | | | | | |
 |
 | |
 | | | | | | |
| 9 | | | | -
 | -

 |

 |
 | |
 | | | | | | |
 |
 | |
 | - | | | | - | |
| 5 | | | ÷ |
 |

 |

 |
 | |
 | | | | | | |
 |
 | |
 | | | | | | |
| 4 | | Ť | |
 |

 |

 |
 | |
 | | | | | | |
 |
 | |
 | | | | | | |
| | ÷ | | |
 |

 |

 |
 | |
 | | | | | | |
 |
 | |
 | | | | | | |
| ž | e | 4 | 2 | 9
 | 7

 | 8

 | o
 | 9 | 1
 | 12 | 13 | 14 | 15 | 16 | 17 | 18
 | 19
 | 20 | 21
 | 22 | 53 | 24 | 25 | 26 | 27 |
| | 4 5 6 7 8 9 10 11 12 13 14 15 16 17 18 19 20 21 22 23 24 25 26 | 4 5 6 7 8 9 10 11 12 13 14 15 16 17 18 19 20 21 22 23 24 25 26 173 128 100 80 65 54 46 40 35 31 28 23 21 19 18 17 15 14 13 12 | 4 5 6 7 8 9 10 11 12 13 14 15 16 17 18 19 20 21 22 23 24 25 26 173 128 100 80 65 54 46 40 35 31 28 25 23 21 19 18 17 15 14 13 12 | 4 5 6 7 8 9 10 11 12 13 14 15 16 17 18 19 20 21 22 23 24 25 26 173 128 100 80 65 54 46 35 31 28 25 23 21 19 18 17 15 14 13 12 12 12 151 118 96 80 68 59 51 45 39 35 32 29 27 24 23 21 16 15 16 15 <th>4 5 6 7 8 9 10 11 12 13 14 15 16 17 18 19 20 21 22 23 24 25 26 173 128 100 80 65 54 46 40 35 31 28 25 23 21 19 18 17 15 14 13 12 12 12 15 151 118 96 80 68 59 51 45 39 35 32 29 27 24 23 21 12 15 15<th>4 5 6 7 8 9 10 11 12 13 14 15 16 17 18 19 20 21 22 23 24 25 26 173 128 100 80 65 54 46 40 35 31 28 25 23 21 19 18 17 15 14 13 12 12 12 151 118 96 80 68 59 51 45 39 35 22 27 24 23 21 12<th>4 5 6 7 8 9 10 11 12 13 14 15 16 17 18 19 20 21 22 23 24 25 26 173 128 100 80 65 54 46 40 35 31 28 25 23 21 19 18 17 15 14 13 12 12 151 118 96 80 68 59 51 45 39 35 22 27 24 23 21 12 <t< th=""><th>$\begin{array}{c ccccccccccccccccccccccccccccccccccc$</th><th>4 5 6 7 8 9 10 11 12 13 14 15 16 17 18 19 20 21 22 23 24 25 26 173 128 100 80 65 54 46 40 35 31 28 25 23 21 19 18 17 15 14 13 12 12 151 118 96 80 68 59 51 45 39 35 22 23 21 16 17 15 16 17 16 17 16 17 16 17 16 17 16 17 16 15 16 17 16 17 16 17 16 17 16 17 16 17 16 17 16 17 16 17 16 17 16 17 16 17 16<th>$\begin{array}{c ccccccccccccccccccccccccccccccccccc$</th><th>$\begin{array}{c ccccccccccccccccccccccccccccccccccc$</th><th>4 5 6 7 8 9 10 11 12 13 14 15 16 17 15 15 14 15 15 14 13 128 100 80 65 54 46 35 31 28 27 24 23 21 19 18 17 15 14 13 12 12 12 117 90 80 68 59 51 45 33 31 29 26 23 21 10 18 17 16 15 15 117 97 83 72 64 57 51 46 42 38 35 33 31 29 26 25 23 21 20 19 117 16 15 15 16 15 16 15 16 15 16 15 16 15 16 17 16 17<th>4 5 6 7 8 9 10 11 12 13 14 15 16 17 18 19 20 21 22 23 24 25 26 26 173 128 100 80 65 54 46 35 31 28 25 23 21 10 18 17 16 13 12 151 118 96 80 68 59 51 46 41 37 34 31 29 21 20 18 17 16 15 16 17 16 15 15 16 15 16 17 16 15 16
 16 16 16 16 16 16<th>4 5 6 7 8 9 10 11 12 13 14 15 16 17 15 15 14 15 15 14 15 15 14 13 12 12 13 12 13 12 13 12 13 12 14 13 12 13 13 13 13 13 13 13 13 13 13 13 13 13 13 14 15 13 13 13 13 13 13 13 13 13 13 13 13 13 13 13 13 13 14 14 33 33 23</th><th>4 5 6 7 8 9 10 11 12 13 14 15 16 17 18 19 20 21 23 24 25 23 21 19 18 17 15 14 13 12 12 12 12 12 12 12 12 13 12 12 12 13 12 12 13 12 12 12 12 12 12 12 12 12 13 12 13 12 13 12 13 12 12 12 12 12 12 12 13 12 13 12 13 12</th><th>4 5 6 7 8 9 10 11 12 13 14 15 16 17 18 17 15 14 13 12 13 12 13 12 13 12 13 12 13 12 13 12 13 12 13 12 13 12 13 12 13 12 13 13 13 13 13 13 12 12 13 12 13 12 13 12 13 13 13 13 23</th><th>4 5 6 7 8 9 10 11 12 13 14 15 16 17 18 17 15 16 14 13 12 12 13 12 13 12 13 12 13 12 13 12 13 12 13 12 13 13 14 15 14 13 13 14 13 13 14 15 14 13 12 12 12 13 14 14 13 23 23 23 23 23 23 23 23 21 21 12 13 11 15 16 15 16 15 16 15 16</th><th>4 5 6 7 8 9 10 11 12 13 14 15 16 17 15 15 14 15 15 14 13 12 13 12 13 12 13 12 13 12 13 12 13 12 13 12 13 12 13</th><th>4 5 6 7 8 9 10 11 12 13 14 15 16 17 15 15 14 13 12 13 12 13 12 12 12 12 13 12</th><th>4 5 6 7 8 9 10 11 12 13 14 15 16 17 15 15 14 15 14 15 14 15 14 15 14 13 12 12 12 12 12 12 12 12 12 12 13 12 12 13 12 13 12 12 13 12 12 13 12 12 12 12 12 12 12 13 12 13 23</th><th>4 5 6 7 8 9 10 11 12 13 14 15 14 15 14 15 14 15 14 13 12 12 12 12 12 12 13 12 13 12 13 12 13 12 12 13 12 12 13 12 12 13 12 12 13 12 12 13 12 12 13 12 12 13 12 12 13 12 13 12 13 12 13 12 13 12 13 12 13 12 13 12 13 12 12 13 12 12 13 12</th></th></th></th></t<></th></th></th> | 4 5 6 7 8 9 10 11 12 13 14 15 16 17 18 19 20 21 22 23 24 25 26 173 128 100 80 65 54 46 40 35 31 28 25 23 21 19 18 17 15 14 13 12 12 12 15 151 118 96 80 68 59 51 45 39 35 32 29 27 24 23 21 12
 12 12 12 12 12 12 12 12 12 15 15 <th>4 5 6 7 8 9 10 11 12 13 14 15 16 17 18 19 20 21 22 23 24 25 26 173 128 100 80 65 54 46 40 35 31 28 25 23 21 19 18 17 15 14 13 12 12 12 151 118 96 80 68 59 51 45 39 35 22 27 24 23 21 12<th>4 5 6 7 8 9 10 11 12 13 14 15 16 17 18 19 20 21 22 23 24 25 26 173 128 100 80 65 54 46 40 35 31 28 25 23 21 19 18 17 15 14 13 12 12 151 118 96 80 68 59 51 45 39 35 22 27 24 23 21 12 <t< th=""><th>$\begin{array}{c ccccccccccccccccccccccccccccccccccc$</th><th>4 5 6 7 8 9 10 11 12 13 14 15 16 17 18 19 20 21 22 23 24 25 26 173 128 100 80 65 54 46 40 35 31 28 25 23 21 19 18 17 15 14 13 12 12 151 118 96 80 68 59 51 45 39 35 22 23 21 16 17 15 16 17 16 17 16 17 16 17 16 17 16 17 16 15 16 17 16 17 16 17 16 17 16 17 16 17 16 17 16 17 16 17 16 17 16 17 16 17 16<th>$\begin{array}{c ccccccccccccccccccccccccccccccccccc$</th><th>$\begin{array}{c ccccccccccccccccccccccccccccccccccc$</th><th>4 5 6 7 8 9 10 11 12 13 14 15 16 17 15 15 14 15 15 14 13 128 100 80 65 54 46 35 31 28 27 24 23 21 19 18 17 15 14 13 12 12 12 117 90 80 68 59 51 45 33 31 29 26 23 21 10 18 17 16 15 15 117 97 83 72 64 57 51 46 42 38 35 33 31 29 26 25 23 21 20 19 117 16 15 15 16 15 16 15 16 15 16 15 16 15 16 17 16 17<th>4 5 6 7 8 9 10 11 12 13 14 15 16 17 18 19 20 21 22 23 24 25 26 26 173 128 100 80 65 54 46 35 31 28 25 23 21 10 18 17 16 13 12 151 118 96 80 68 59 51 46 41 37 34 31 29 21 20 18 17 16 15 16 17 16 15 15 16 15 16 17 16 15 16<th>4 5 6 7 8 9 10 11 12 13 14 15 16 17 15 15 14 15 15 14 15 15 14 13 12 12 13 12 13 12 13 12 13 12 14 13 12 13 13 13 13 13 13 13 13 13 13 13 13 13 13 14 15 13 13 13 13 13 13 13 13 13 13 13 13 13 13 13 13 13 14 14 33 33 23</th><th>4 5 6 7 8 9 10 11 12 13 14 15 16 17 18 19 20 21 23 24 25 23 21 19 18 17 15 14 13 12 12 12 12 12 12 12 12 13 12 12 12 13 12 12 13 12 12 12 12 12 12 12 12 12 13 12 13 12 13 12 13 12 12 12 12 12 12 12 13 12 13 12 13 12</th><th>4 5 6 7 8 9 10 11 12 13 14 15 16 17 18 17 15 14 13 12 13 12 13 12 13 12 13 12 13 12 13 12 13 12 13 12 13 12 13 12 13 12 13 13 13 13 13 13 12 12 13 12 13 12 13 12 13 13 13 13 23</th><th>4 5 6 7 8 9 10 11 12 13 14 15 16 17 18 17 15 16 14 13 12 12 13 12 13 12 13 12 13 12 13 12 13 12 13 12 13 13 14 15 14 13 13 14 13 13 14 15 14 13 12 12 12 13 14 14 13 23 23 23 23 23 23 23 23 21 21 12 13 11 15 16 15 16 15 16 15 16 16 16 16 16 16 16 16 16 16
 16 16 16 16 16 16 16 16 16 16 16 16 16 16 16</th><th>4 5 6 7 8 9 10 11 12 13 14 15 16 17 15 15 14 15 15 14 13 12 13 12 13 12 13 12 13 12 13 12 13 12 13 12 13 12 13</th><th>4 5 6 7 8 9 10 11 12 13 14 15 16 17 15 15 14 13 12 13 12 13 12 12 12 12 13 12</th><th>4 5 6 7 8 9 10 11 12 13 14 15 16 17 15 15 14 15 14 15 14 15 14 15 14 13 12 12 12 12 12 12 12 12 12 12 13 12 12 13 12 13 12 12 13 12 12 13 12 12 12 12 12 12 12 13 12 13 23</th><th>4 5 6 7 8 9 10 11 12 13 14 15 14 15 14 15 14 15 14 13 12 12 12 12 12 12 13 12 13 12 13 12 13 12 12 13 12 12 13 12 12 13 12 12 13 12 12 13 12 12 13 12 12 13 12 12 13 12 13 12 13 12 13 12 13 12 13 12 13 12 13 12 13 12 12 13 12 12 13 12</th></th></th></th></t<></th></th> | 4 5 6 7 8 9 10 11 12 13 14 15 16 17 18 19 20 21 22 23 24 25 26 173 128 100 80 65 54 46 40 35 31 28 25 23 21 19 18 17 15 14 13 12 12 12 151 118 96 80 68 59 51 45 39 35 22 27 24 23 21 12 <th>4 5 6 7 8 9 10 11 12 13 14 15 16 17 18 19 20 21 22 23 24 25 26 173 128 100 80 65 54 46 40 35 31 28 25 23 21 19 18 17 15 14 13 12 12 151 118 96 80 68 59 51 45 39 35 22 27 24 23 21 12 <t< th=""><th>$\begin{array}{c ccccccccccccccccccccccccccccccccccc$</th><th>4 5 6 7 8 9 10 11 12 13 14 15 16 17 18 19 20 21 22 23 24 25 26 173 128 100 80 65 54 46 40 35 31 28 25 23 21 19 18 17 15 14 13 12 12 151 118 96 80 68 59 51 45 39 35 22 23 21 16 17 15 16 17 16 17 16 17 16 17 16 17 16 17 16 15 16 17 16 17 16 17 16 17 16 17 16 17 16 17 16 17 16 17 16 17 16 17 16 17 16<th>$\begin{array}{c ccccccccccccccccccccccccccccccccccc$</th><th>$\begin{array}{c ccccccccccccccccccccccccccccccccccc$</th><th>4 5 6 7 8 9 10 11 12 13 14 15 16 17 15 15 14 15 15 14 13 128 100 80 65 54 46 35 31 28 27 24 23 21 19 18 17 15 14 13 12 12 12 117 90 80 68 59 51 45 33 31 29 26 23 21 10 18 17 16 15 15 117 97 83 72 64 57 51 46 42 38 35 33 31 29 26 25 23 21 20 19 117 16 15 15 16 15 16 15 16 15 16 15 16 15 16 17 16 17<th>4 5 6 7 8 9 10 11 12 13 14 15 16 17 18 19 20 21 22 23 24 25 26 26 173 128 100 80 65 54 46 35 31 28 25 23 21 10 18 17 16 13 12 151 118 96 80 68 59 51 46 41 37 34 31 29 21 20 18 17 16 15 16 17 16 15 15 16 15 16 17 16 15 16 16 16 16
 16 16<th>4 5 6 7 8 9 10 11 12 13 14 15 16 17 15 15 14 15 15 14 15 15 14 13 12 12 13 12 13 12 13 12 13 12 14 13 12 13 13 13 13 13 13 13 13 13 13 13 13 13 13 14 15 13 13 13 13 13 13 13 13 13 13 13 13 13 13 13 13 13 14 14 33 33 23</th><th>4 5 6 7 8 9 10 11 12 13 14 15 16 17 18 19 20 21 23 24 25 23 21 19 18 17 15 14 13 12 12 12 12 12 12 12 12 13 12 12 12 13 12 12 13 12 12 12 12 12 12 12 12 12 13 12 13 12 13 12 13 12 12 12 12 12 12 12 13 12 13 12 13 12</th><th>4 5 6 7 8 9 10 11 12 13 14 15 16 17 18 17 15 14 13 12 13 12 13 12 13 12 13 12 13 12 13 12 13 12 13 12 13 12 13 12 13 12 13 13 13 13 13 13 12 12 13 12 13 12 13 12 13 13 13 13 23</th><th>4 5 6 7 8 9 10 11 12 13 14 15 16 17 18 17 15 16 14 13 12 12 13 12 13 12 13 12 13 12 13 12 13 12 13 12 13 13 14 15 14 13 13 14 13 13 14 15 14 13 12 12 12 13 14 14 13 23 23 23 23 23 23 23 23 21 21 12 13 11 15 16 15 16 15 16 15 16</th><th>4 5 6 7 8 9 10 11 12 13 14 15 16 17 15 15 14 15 15 14 13 12 13 12 13 12 13 12 13 12 13 12 13 12 13 12 13 12 13</th><th>4 5 6 7 8 9 10 11 12 13 14 15 16 17 15 15 14 13 12 13 12 13 12 12 12 12 13 12</th><th>4 5 6 7 8 9 10 11 12 13 14 15 16 17 15 15 14 15 14 15 14 15 14 15 14 13 12 12 12 12 12 12 12 12 12 12 13 12 12 13 12 13 12 12 13 12 12 13 12 12 12 12 12 12 12 13 12 13 23</th><th>4 5 6 7 8 9 10 11 12 13 14 15 14 15 14 15 14 15 14 13 12 12 12 12 12 12 13 12 13 12 13 12 13 12 12 13 12 12 13 12 12 13 12 12 13 12 12 13 12 12 13 12 12 13 12 12 13 12 13 12 13 12 13 12 13 12 13 12 13 12 13 12 13 12 12 13 12 12 13 12</th></th></th></th></t<></th> | 4 5 6 7 8 9 10 11 12 13 14 15 16 17 18 19 20 21 22 23 24 25 26 173 128 100 80 65 54 46 40 35 31 28 25 23 21 19 18 17 15 14 13 12 12 151 118 96 80 68 59 51 45 39 35 22 27 24 23 21 12
12 12 <t< th=""><th>$\begin{array}{c ccccccccccccccccccccccccccccccccccc$</th><th>4 5 6 7 8 9 10 11 12 13 14 15 16 17 18 19 20 21 22 23 24 25 26 173 128 100 80 65 54 46 40 35 31 28 25 23 21 19 18 17 15 14 13 12 12 151 118 96 80 68 59 51 45 39 35 22 23 21 16 17 15 16 17 16 17 16 17 16 17 16 17 16 17 16 15 16 17 16 17 16 17 16 17 16 17 16 17 16 17 16 17 16 17 16 17 16 17 16 17 16<th>$\begin{array}{c ccccccccccccccccccccccccccccccccccc$</th><th>$\begin{array}{c ccccccccccccccccccccccccccccccccccc$</th><th>4 5 6 7 8 9 10 11 12 13 14 15 16 17 15 15 14 15 15 14 13 128 100 80 65 54 46 35 31 28 27 24 23 21 19 18 17 15 14 13 12 12 12 117 90 80 68 59 51 45 33 31 29 26 23 21 10 18 17 16 15 15 117 97 83 72 64 57 51 46 42 38 35 33 31 29 26 25 23 21 20 19 117 16 15 15 16 15 16 15 16 15 16 15 16 15 16 17 16 17<th>4 5 6 7 8 9 10 11 12 13 14 15 16 17 18 19 20 21 22 23 24 25 26 26 173 128 100 80 65 54 46 35 31 28 25 23 21 10 18 17 16 13 12 151 118 96 80 68 59 51 46 41 37 34 31 29 21 20 18 17 16 15 16 17 16 15 15 16 15 16 17 16 15 16<th>4 5 6 7 8 9 10 11 12 13 14 15 16 17 15 15 14 15 15 14 15 15 14 13 12 12 13 12 13 12 13 12 13 12 14 13 12 13 13 13 13 13 13 13 13 13 13 13 13 13 13 14 15 13 13 13 13 13 13 13 13 13 13 13 13 13 13 13 13 13 14 14 33 33 23</th><th>4 5 6 7 8 9 10 11 12 13 14 15 16 17 18 19 20 21 23 24 25 23 21 19 18 17 15 14 13 12 12 12 12 12 12 12 12 13 12 12 12 13 12 12 13 12 12 12 12 12 12 12 12 12 13 12 13 12 13 12 13 12 12 12 12 12 12 12 13 12 13 12 13 12</th><th>4 5 6 7 8 9 10 11 12 13 14 15 16 17 18 17 15 14 13 12 13 12 13 12 13 12 13 12 13 12 13 12 13 12 13 12 13 12 13 12 13 12 13 13 13 13 13 13 12 12 13 12 13 12 13 12 13 13 13 13 23</th><th>4 5 6 7 8 9 10 11 12 13 14 15 16 17 18 17 15 16 14 13 12 12 13 12 13 12 13 12 13 12 13 12 13 12 13 12 13 13 14 15 14 13 13 14 13 13 14 15 14 13 12 12 12 13 14 14 13 23 23 23 23 23 23 23 23 21 21 12 13 11 15 16 15 16 15 16 15 16</th><th>4 5 6 7 8 9 10 11 12 13 14 15 16 17 15 15 14 15 15 14 13 12 13 12 13 12 13 12 13 12 13 12 13 12 13 12 13 12 13</th><th>4 5 6 7 8 9 10 11 12 13 14 15 16 17 15 15 14 13 12 13 12 13 12 12 12 12 13 12 12
 12 12</th><th>4 5 6 7 8 9 10 11 12 13 14 15 16 17 15 15 14 15 14 15 14 15 14 15 14 13 12 12 12 12 12 12 12 12 12 12 13 12 12 13 12 13 12 12 13 12 12 13 12 12 12 12 12 12 12 13 12 13 23</th><th>4 5 6 7 8 9 10 11 12 13 14 15 14 15 14 15 14 15 14 13 12 12 12 12 12 12 13 12 13 12 13 12 13 12 12 13 12 12 13 12 12 13 12 12 13 12 12 13 12 12 13 12 12 13 12 12 13 12 13 12 13 12 13 12 13 12 13 12 13 12 13 12 13 12 12 13 12 12 13 12</th></th></th></th></t<> | $ \begin{array}{c ccccccccccccccccccccccccccccccccccc$ | 4 5 6 7 8 9 10 11 12 13 14 15 16 17 18 19 20 21 22 23 24 25 26 173 128 100 80 65 54 46 40 35 31 28 25 23 21 19 18 17 15 14 13 12 12 151 118 96 80 68 59 51 45 39 35 22 23 21 16 17 15 16 17 16 17 16 17 16 17 16 17 16 17 16 15 16 17 16 17 16 17 16 17 16 17 16 17 16 17 16 17 16 17 16 17 16 17 16 17 16 <th>$\begin{array}{c ccccccccccccccccccccccccccccccccccc$</th> <th>4 5 6 7 8 9 10 11 12 13 14 15 16 17 15 15 14 15 15 14 13 128 100 80 65 54 46 35 31 28 27 24 23 21 19 18 17 15 14 13 12 12 12 117 90 80 68 59 51 45 33 31 29 26 23 21 10 18 17 16 15 15 117 97 83 72 64 57 51 46 42 38 35 33 31 29 26 25 23 21 20 19 117 16 15 15 16 15 16 15 16 15 16 15 16 15 16 17 16 17<th>4 5 6 7 8 9 10 11 12 13 14 15 16 17 18 19 20 21 22 23 24 25 26 26 173 128 100 80 65 54 46 35 31 28 25 23 21 10 18 17 16 13 12 151 118 96 80 68 59 51 46 41 37 34 31 29 21 20 18 17 16 15 16 17 16 15 15 16 15 16 17 16 15 16<th>4 5 6 7 8 9 10 11 12 13 14 15 16 17 15 15 14 15 15 14 15 15 14 13 12 12 13 12 13 12 13 12 13 12 14 13 12 13 13 13 13 13 13 13 13 13 13 13 13 13 13 14 15 13 13 13 13 13 13 13 13 13 13 13 13 13 13 13 13 13 14 14 33 33 23</th><th>4 5 6 7 8 9 10 11 12 13 14 15 16 17 18 19 20 21 23 24 25 23 21 19 18 17 15 14 13 12 12 12 12 12 12 12 12 13 12 12 12 13 12 12 13 12 12 12 12 12 12 12 12 12 13 12 13 12 13 12 13 12 12 12 12 12 12 12 13 12 13 12 13 12</th><th>4 5 6 7 8 9 10 11 12 13 14 15 16 17 18 17 15 14 13 12 13 12 13 12 13 12 13 12 13 12 13 12 13 12 13 12 13 12 13 12 13 12 13 13 13 13 13 13 12 12 13 12 13 12 13 12 13 13 13 13 23</th><th>4 5 6 7 8 9 10 11 12 13 14 15 16 17 18 17 15 16 14 13 12 12 13 12 13 12 13 12 13 12 13 12 13 12 13 12 13 13 14 15 14 13 13 14 13 13 14 15 14 13 12 12 12 13 14 14
 13 23 23 23 23 23 23 23 23 21 21 12 13 11 15 16 15 16 15 16 15 16</th><th>4 5 6 7 8 9 10 11 12 13 14 15 16 17 15 15 14 15 15 14 13 12 13 12 13 12 13 12 13 12 13 12 13 12 13 12 13 12 13</th><th>4 5 6 7 8 9 10 11 12 13 14 15 16 17 15 15 14 13 12 13 12 13 12 12 12 12 13 12</th><th>4 5 6 7 8 9 10 11 12 13 14 15 16 17 15 15 14 15 14 15 14 15 14 15 14 13 12 12 12 12 12 12 12 12 12 12 13 12 12 13 12 13 12 12 13 12 12 13 12 12 12 12 12 12 12 13 12 13 23</th><th>4 5 6 7 8 9 10 11 12 13 14 15 14 15 14 15 14 15 14 13 12 12 12 12 12 12 13 12 13 12 13 12 13 12 12 13 12 12 13 12 12 13 12 12 13 12 12 13 12 12 13 12 12 13 12 12 13 12 13 12 13 12 13 12 13 12 13 12 13 12 13 12 13 12 12 13 12 12 13 12</th></th></th> | $ \begin{array}{c ccccccccccccccccccccccccccccccccccc$ | 4 5 6 7 8 9 10 11 12 13 14 15 16 17 15 15 14 15 15 14 13 128 100 80 65 54 46 35 31 28 27 24 23 21 19 18 17 15 14 13 12 12 12 117 90 80 68 59 51 45 33 31 29 26 23 21 10 18 17 16 15 15 117 97 83 72 64 57 51 46 42 38 35 33 31 29 26 25 23 21 20 19 117 16 15 15 16 15 16 15 16 15 16 15 16 15 16 17 16 17 <th>4 5 6 7 8 9 10 11 12 13 14 15 16 17 18 19 20 21 22 23 24 25 26 26 173 128 100 80 65 54 46 35 31 28 25 23 21 10 18 17 16 13 12 151 118 96 80 68 59 51 46 41 37 34 31 29 21 20 18 17 16 15 16 17 16 15 15 16 15 16 17 16 15 16<th>4 5 6 7 8 9 10 11 12 13 14 15 16 17 15 15 14 15 15 14 15 15 14 13 12 12 13 12 13 12 13 12 13 12 14 13 12 13 13 13 13 13 13 13 13 13 13 13 13 13 13 14 15 13 13 13 13 13 13 13 13 13 13 13 13 13 13 13 13 13 14 14 33 33 23</th><th>4 5 6 7 8 9 10 11 12 13 14 15 16 17 18 19 20 21 23 24 25 23 21 19 18 17 15 14 13 12 12 12 12 12 12 12 12 13 12 12 12 13 12 12 13 12 12 12 12 12 12 12 12 12 13 12 13 12 13 12 13 12 12 12 12 12 12 12 13 12 13 12 13 12</th><th>4 5 6 7 8 9 10 11 12 13 14 15 16 17 18 17 15 14 13 12 13 12 13 12 13 12 13 12 13 12 13 12 13 12 13 12 13 12 13 12 13 12 13 13 13 13 13 13 12
 12 13 12 13 12 13 12 13 13 13 13 23</th><th>4 5 6 7 8 9 10 11 12 13 14 15 16 17 18 17 15 16 14 13 12 12 13 12 13 12 13 12 13 12 13 12 13 12 13 12 13 13 14 15 14 13 13 14 13 13 14 15 14 13 12 12 12 13 14 14 13 23 23 23 23 23 23 23 23 21 21 12 13 11 15 16 15 16 15 16 15 16</th><th>4 5 6 7 8 9 10 11 12 13 14 15 16 17 15 15 14 15 15 14 13 12 13 12 13 12 13 12 13 12 13 12 13 12 13 12 13 12 13</th><th>4 5 6 7 8 9 10 11 12 13 14 15 16 17 15 15 14 13 12 13 12 13 12 12 12 12 13 12</th><th>4 5 6 7 8 9 10 11 12 13 14 15 16 17 15 15 14 15 14 15 14 15 14 15 14 13 12 12 12 12 12 12 12 12 12 12 13 12 12 13 12 13 12 12 13 12 12 13 12 12 12 12 12 12 12 13 12 13 23</th><th>4 5 6 7 8 9 10 11 12 13 14 15 14 15 14 15 14 15 14 13 12 12 12 12 12 12 13 12 13 12 13 12 13 12 12 13 12 12 13 12 12 13 12 12 13 12 12 13 12 12 13 12 12 13 12 12 13 12 13 12 13 12 13 12 13 12 13 12 13 12 13 12 13 12 12 13 12 12 13 12</th></th> | 4 5 6 7 8 9 10 11 12 13 14 15 16 17 18 19 20 21 22 23 24 25 26 26 173 128 100 80 65 54 46 35 31 28 25 23 21 10 18 17 16 13 12 151 118 96 80 68 59 51 46 41 37 34 31 29 21 20 18 17 16 15 16 17 16 15 15 16 15 16 17 16 15 16 <th>4 5 6 7 8 9 10 11 12 13 14 15 16 17 15 15 14 15 15 14 15 15 14 13 12 12 13 12 13 12 13 12 13 12 14 13 12 13 13 13 13 13 13 13 13 13 13 13 13 13 13 14 15 13 13 13 13 13 13 13 13 13 13 13 13 13 13 13 13 13 14 14 33 33 23</th> <th>4 5 6 7 8 9 10 11 12 13 14 15 16 17 18 19 20 21 23 24 25 23 21 19 18 17 15 14 13 12 12 12 12 12 12 12 12 13 12 12 12 13 12 12 13 12 12 12 12 12 12 12 12 12 13 12 13 12 13 12 13 12 12 12 12 12 12 12 13 12 13 12 13 12</th> <th>4 5 6 7 8 9 10 11 12 13 14 15 16 17 18 17 15 14 13 12 13 12 13 12 13 12 13 12 13 12 13 12 13 12 13 12 13 12 13 12 13 12 13 13 13 13
 13 13 12 12 13 12 13 12 13 12 13 13 13 13 23</th> <th>4 5 6 7 8 9 10 11 12 13 14 15 16 17 18 17 15 16 14 13 12 12 13 12 13 12 13 12 13 12 13 12 13 12 13 12 13 13 14 15 14 13 13 14 13 13 14 15 14 13 12 12 12 13 14 14 13 23 23 23 23 23 23 23 23 21 21 12 13 11 15 16 15 16 15 16 15 16</th> <th>4 5 6 7 8 9 10 11 12 13 14 15 16 17 15 15 14 15 15 14 13 12 13 12 13 12 13 12 13 12 13 12 13 12 13 12 13 12 13</th> <th>4 5 6 7 8 9 10 11 12 13 14 15 16 17 15 15 14 13 12 13 12 13 12 12 12 12 13 12</th> <th>4 5 6 7 8 9 10 11 12 13 14 15 16 17 15 15 14 15 14 15 14 15 14 15 14 13 12 12 12 12 12 12 12 12 12 12 13 12 12 13 12 13 12 12 13 12 12 13 12 12 12 12 12 12 12 13 12 13 23</th> <th>4 5 6 7 8 9 10 11 12 13 14 15 14 15 14 15 14 15 14 13 12 12 12 12 12 12 13 12 13 12 13 12 13 12 12 13 12 12 13 12 12 13 12 12 13 12 12 13 12 12 13 12 12 13 12 12 13 12 13 12 13 12 13 12 13 12 13 12 13 12 13 12 13 12 12 13 12 12 13 12</th> | 4 5 6 7 8 9 10 11 12 13 14 15 16 17 15 15 14 15 15 14 15 15 14 13 12 12 13 12 13 12 13 12 13 12 14 13 12 13 13 13 13 13 13 13 13 13 13 13 13 13 13 14 15 13 13 13 13 13 13 13 13 13 13 13 13 13 13 13 13 13 14 14 33 33 23 | 4 5 6 7 8 9 10 11 12 13 14 15 16 17 18 19 20 21 23 24 25 23 21 19 18 17 15 14 13 12 12 12 12 12 12 12 12 13 12 12 12 13 12 12 13 12 12 12 12 12 12 12 12 12 13 12 13 12 13 12 13 12 12 12 12 12 12 12 13 12 13 12 13 12 | 4 5 6 7 8 9 10 11 12 13 14 15 16 17 18 17 15 14 13 12 13 12 13 12 13 12 13 12 13 12 13 12 13 12 13 12 13 12 13 12 13 12 13 13 13 13 13 13 12 12 13 12 13 12 13 12 13 13 13 13 23 | 4 5 6 7 8 9 10 11 12 13 14 15 16 17 18 17 15 16 14 13 12 12 13 12 13 12 13 12 13 12 13 12 13 12 13 12 13 13 14 15 14 13 13
 14 13 13 14 15 14 13 12 12 12 13 14 14 13 23 23 23 23 23 23 23 23 21 21 12 13 11 15 16 15 16 15 16 15 16 | 4 5 6 7 8 9 10 11 12 13 14 15 16 17 15 15 14 15 15 14 13 12 13 12 13 12 13 12 13 12 13 12 13 12 13 12 13 12 13 | 4 5 6 7 8 9 10 11 12 13 14 15 16 17 15 15 14 13 12 13 12 13 12 12 12 12 13 12 | 4 5 6 7 8 9 10 11 12 13 14 15 16 17 15 15 14 15 14 15 14 15 14 15 14 13 12 12 12 12 12 12 12 12 12 12 13 12 12 13 12 13 12 12 13 12 12 13 12 12 12 12 12 12 12 13 12 13 23 | 4 5 6 7 8 9 10 11 12 13 14 15 14 15 14 15 14 15 14 13 12 12 12 12 12 12 13 12 13 12 13 12 13 12 12 13 12 12 13 12 12 13 12 12 13 12 12 13 12 12 13 12 12 13 12 12 13 12 13 12 13 12 13 12 13 12 13 12 13 12 13 12 13 12 12 13 12 12 13 12 |



)				•																	
X												-	Vour												
	4	2	9	2	8	6	9	F	12	13	14	15	16	17								25	26		28
en	40				73	8	94	105	118	130	143	157	172	187	203	219	236	253	271	290	309	329 3	349	370	391
4		42	45	51	58	99	74	82	91	100	109	119	130	141								242 2	257	272	287
വ			43		49	54	60	67	75	81	88	96	103	111	120			147	156				197		220
9					45	48	52	57	62	68	74	80	86	92	66	I		119	127	134		150	159	167	176
2					45	45	47	50	54	58	63	68	74	79	85			101	107		119		132	139	146
ω						46	45	47	49	52	56	60	64	68	73		83		93				113	119	124
6							46	46	47	48	51	54	57	61	64		73	77	82		91	95	66	104	109
10								47	46	46	48	50	52	55	58	I	65	69	72	77	81	85	89	93	97
1									47	46	46	48	49	51	54		59	62	65		72	76	80	84	88
12										48	47	47	47	49	50		55	57	60		66	69	72	75	79
13											48	47	47	47	48		52	54	56		61	63	66	69	72
14												49	47	47	47	48	49	51	53	55	57	59	61	64	99
15													49	47	47		48	49	50		53	55	57	59	62
16														49	48	47	47	48	49		51	53	54	56	58
17															49	48	47	47	48		49	51	52	53	55
18																50	48	47	47		48	49	50	51	53
19																	50	48	47	47	48	48	49	50	51
20																		50	48	48	47	48	48	49	49
21																			50	49	48	47	48	48	48
22																				50	49	48	48	48	48
23																					50	49	48	48	48
24																						51	49	48	48
25																							51	49	48
26																								51	49
27																									51

Table 5. Minimum CCOMP for Stability (nF)

Revision History

REVISION NUMBER	REVISION DATE	DESCRIPTION	PAGES CHANGED
0	6/99	Initial release	_
1	12/09	Updated part to lead-free, added soldering temperatures (reflow), and corrected error in equation	1, 2, 10

Maxim cannot assume responsibility for use of any circuitry other than circuitry entirely embodied in a Maxim product. No circuit patent licenses are implied. Maxim reserves the right to change the circuitry and specifications without notice at any time.

MAX618

_Maxim Integrated Products, 120 San Gabriel Drive, Sunnyvale, CA 94086 408-737-7600