

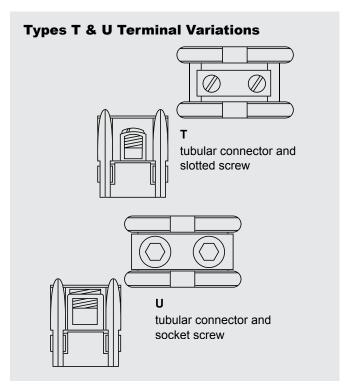
Types T & U 1.16" (28.46mm) Center-to-Center Spacing







Features:

- Heavy Load Termination Flexibility Designed for machine, switchboard and other heavy load terminations.
- Tubular, High Pressure Solderless Connections –
 Accommodates wire without lugging tapped sidewalls for greater mechanical strength electrolytically pure copper solderless connections provide 100% conductivity.
- Readily Adaptable to Special Applications Can be used for branch circuit termination with simple modification of standard terminal plate.
- Combined Style Design Capability All types can be combined with each other as well as with Types H and BT.
- Heavy Load Ratings and Wire Sizes Type T is rated at 125A/600V, has headless slotted screw, UL recognized for No. 6AWG to No. 1/0AWG wire. Type U is rated 250A/600V and features headless socket screw, UL recognized for No. 6AWG to 250MCM wire.
- Recognition and Listing UL recognized and CSA certified



Recognized under the Components Program of Underwriters Laboratories, Inc. Standard 1059, Guide No. XCFR2, File No. E62557.



Guide No. 184-N-90, Report No. LR39186-1.

Terminal Designations

- T Tubular copper with tapped sidewalls and headless slotted screw. Accepts wire from No. 6 AWG to No. 1/0AWG.
- U Tubular copper with tapped sidewalls and headless socket screw. Accepts wire from No. 6AWG to 250MCM.



Specifications:

Wire Range:

T – UL Recognized for No. 6AWG to No. 1/0AWG U – UL Recognized for No. 6AWG to 250MCM

No. of Terminals: T - 1 thru 6 U - 1 thru 4

Voltage Rating: 600V CSA and UL

Tightening Torque: T – 50 in.-lb. U – 275 in.-lb.

Current Rating: T: 125 amps, U: 250 amps

Housing:

Material Phenolic

Continuous Use

Temp. (UL Index) 150°C (302°F)

Flammability Rating 94V-1

Water Absorption

(24 hrs. % wt. gain) 0.5%

Chemical Resistance Resistant to most organic

solvents

Breakdown Voltage: T U

Terminal - Terminal 11,000V Typ. 9,000V Typ. Terminal - Ground 9,700V Typ. 9,600V Typ.

Note: Specifications contained herein are subject to change

without notice.

How to Order

Types T and U terminal blocks are ordered by listing a composite number made up of the model designation followed by the number of terminals required for the application.

Example: a 4-pole terminal block becomes T-4 or U-4

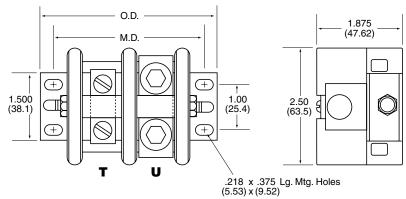
When ordering combinations of both types, the composite number is made up of both model designations followed by total number of poles and number of each type. A composite of two T terminals followed by two U terminals thus is converted to stock number TU-4 (2T, 2U).

Combining these types with types L, O, S, H and BT would follow the same ordering format. (*Note:* When combined with types H or BT, a special adapter is required.)


Number of Terminals	Mounting Dimensions		Overall Dimensions	
	Inches	Metric (mm)	Inches	Metric (mm)
1	2.183	55.46	2.683	68.16
2	3.342	84.88	3.842	97.58
3	4.500	114.31	5.000	127.01
4	5.659	143.73	6.159	156.43
5	6.817	173.16	7.317	185.86
6	7.976	202.59	8.476	215.29

Dimensions shown are ± 0.030'

Types T & U Terminal Dimensions



NOTE: Lugs are not funished with blocks mm dim. are shown in parentheses



Types T & U Accessories COVERS

Types T and U – Plain cover of 1/16" thick bakelite is permanently positioned to block with two screws. Factory-assembled or customer-installed.

To order, specify:

T – Part No. 268A157 – 1 thru 6 terminals U – Part No. 268A157 – 1 thru 4 terminals

