

Data Sheet B3501





B3501

Low-Loss Filter for Mobile Communication

183,6 MHz

Data Sheet



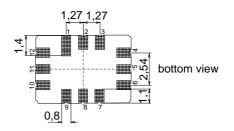
Features

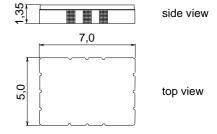
- IF filter for mobile telephone
- Channel selection in CDMA systems
- Balanced or unbalanced
- High rejection, very small size
- Low amplitude ripple
- Package for Surface Mounted Technology (SMT)
- Filter surface passivated

Terminals

■ Ni, gold plated

SMD ceramic package QCC12E





Dimensions in mm, approx. weight 0,25 g

Pin configuration

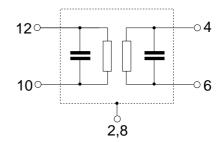
12 Input

10 Balanced input or ground

6 Output

4 Balanced output or ground

1, 2, 3, 7, 8, 9 To be grounded



Туре	Ordering code	Marking and Package	Packing		
		according to	according to		
B3501	B39181-B3501-H810	C61157-A7-A103	F61074-V8170-Z000		

Electrostatic Sensitive Device (ESD)

Maximum ratings

Operable temperature range	T	- 40/+ 85	°C
	_	40/ 05	• •
Storage temperature range	I _{stg}	– 40/+ 85	C
DC voltage	$V_{\rm DC}$	0	V
Source power	$P_{\rm s}$	10	dBm



B3501

Low-Loss Filter for Mobile Communication

183,6 MHz

Data Sheet

Characteristics

Specified temperature range: $T = -30^{\circ} \text{C} ... +85^{\circ} \text{C}$ Terminating source impedance: $Z_{\text{S}} = 300\Omega \parallel 44 \text{nH}$ Terminating load impedance: $Z_{\text{L}} = 675\Omega \parallel 54 \text{nH}$

		min.	typ.	max.	
Nominal frequency	f _N	_	183,6	_	MHz
Minimum insertion attenuation (including loss in matching network without loss in balun)		_	8,1	9,5	dB
Amplitude ripple $f_N - 0.3$ MHz $f_N + 0.3$ MHz	Δα	_	0,6	1,2	dB
Phase linearity (rms deviation) $f_{\rm N} - 0.615{\rm MHz}$ $f_{\rm N} + 0.615{\rm MHz}$		_	1,3	2,8	o
Relative attenuation (relative to $\alpha_{\rm min}$) $f_{\rm N} \pm 0,615 {\rm MHz}$		_	4,0	5,5	dB
$f_{\rm N}-0.9$ MHz $f_{\rm N}+0.9$ MHz $f_{\rm N}-1.25$ MHz $f_{\rm N}+1.25$ MHz $f_{\rm N}-1.7$ MHz $f_{\rm N}+1.7$ MHz $f_{\rm N}\pm2.05$ MHz $f_{\rm N}-9.0$ MHz $f_{\rm N}-1.25$ MHz $f_{\rm N}+1.25$ MHz $f_{\rm N}+9.0$ MHz		33 33 33 33 33 33 33 33	39 45 44 39 37 43 42 35 37	— — — — — — —	dB dB dB dB dB dB dB



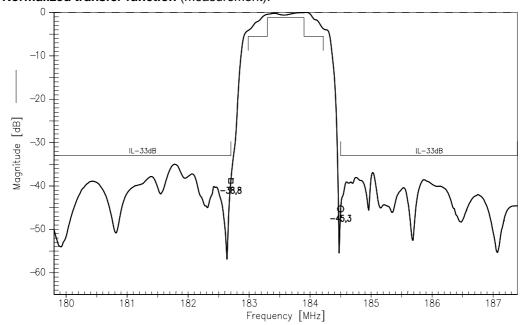
Low-Loss Filter for Mobile Communication

183,6 MHz

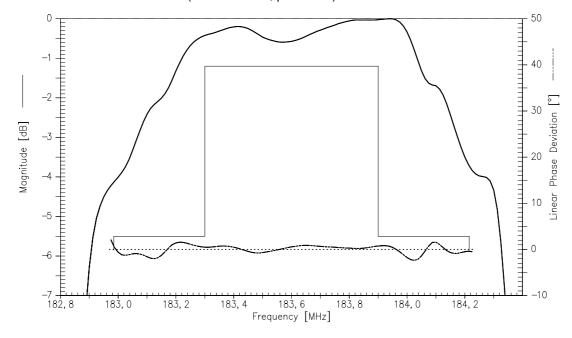
Data Sheet



Normalized transfer function (measurement):



Normalized transfer function (measurement, passband):





B3501

Low-Loss Filter for Mobile Communication

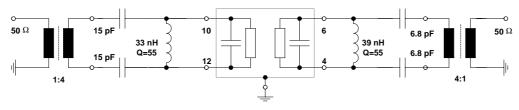
183,6 MHz

Data Sheet



Test matching network

(Element values depend on pcb layout)



pins 2,8 GND balanced input: pins 10,12 balanced output: pins 4,6 to be grounded: 1,3,7,9

Published by EPCOS AG Surface Acoustic Wave Components Division, SAW CE AE PD P.O. Box 80 17 09, D-81617 München

© EPCOS AG 2003. All Rights Reserved. Reproduction, publication and dissemination of this brochure and the information contained therein without EPCOS' prior express consent is prohibited.

The information contained in this brochure describes the type of component and shall not be considered as guaranteed characteristics. Purchase orders are subject to the General Conditions for the Supply of Products and Services of the Electrical and Electronics Industry recommended by the ZVEI (German Electrical and Electronic Manufacturers' Association), unless otherwise agreed.

This brochure replaces the previous edition.

For questions on technology, prices and delivery please contact the Sales Offices of EPCOS AG or the international Representatives.

Due to technical requirements components may contain dangerous substances. For information on the type in question please also contact one of our Sales Offices.