



Micro Commercial Components 20736 Marilla Street Chatsworth CA 91311

Phone: (818) 701-4933 Fax: (818) 701-4939

SDB101 THRU SDB107

Features

- Lead Free Finish/RoHS Compliant(Note 1) ("P" Suffix designates RoHS Compliant. See ordering information)
- Epoxy meets UL 94 V-0 flammability rating
- Moisure Sensitivity Level 1
- Surface Mount and Low Profile Package
- UL Recognized File # E165989
- Halogen free available upon request by adding suffix "-HF"

Maximum Ratings

- Operating Temperature: -55°C to +150°C
- Storage Temperature: -55°C to +150°C

MCC Part Number	Device Marking	Maximum Recurrent Peak Reverse	Maximum RMS Voltage	Maximum DC Blocking
		Voltage	. s.age	Voltage
SDB101	SDB101	50V	35V	50V
SDB102	SDB102	100V	70V	100V
SDB103	SDB103	200V	140V	200V
SDB104	SDB104	400V	280V	400V
SDB105	SDB105	600V	420V	600V
SDB106	SDB106	800V	560V	800V
SDB107	SDB107	1000V	700V	1000V

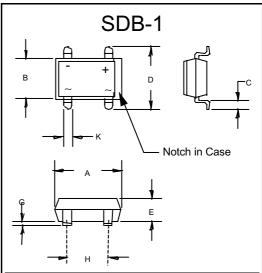
Electrical Characteristics @ 25° C Unless Otherwise Specified

			_
Average Forward Current	I _{F(AV)}	1.0 A	T _A = 40°C
Peak Forward Surge	I _{FSM}	50A	8.3ms, half sine
Current			
Maximum			
Instantaneous	V_{F}	1.1V	$I_{FM} = 1.0A;$
Forward Voltage			$T_A = 25^{\circ}C$
Maximum DC			
Reverse Current At	I_R	10μΑ	$T_A = 25^{\circ}C$
Rated DC Blocking		0.5mA	T _A = 125°C
Voltage			
Typical Junction	CJ	25pF	Measured at
Capacitance			1.0MHz, V_R =4.0V
Typical thermal	Reja	40°CW	
Resistance Per			
Leg (Note 2)	R _{θJL}	15°C/W	

Notes: 1. High Temperature Solder Exemption Applied, see EU Directive Annex Notes 7

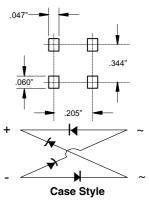
2. Units mounted on P.C.B with 0.51x0.51"(13x13mm) copper pads

1.0 Amp Single Phase Bridge Rectifier 50 to 1000 Volts



DIMENSIONS						
	INCHES		ММ			
DIM	MIN	MAX	MIN	MAX	NOTE	
Α	.316	.335	8.05	8.51		
В	.245	.255	6.20	6.50		
С	.040	.060	1.02	1.50		
D	.360	.410	9.40	10.4		
Е	.102	.130	2.60	3.30		
G	.003	.013	.076	.330		
Н	.195	.205	5.00	5.20		
K	.038	.047	1.00	1.20		

Suggested Solder Pad Layout

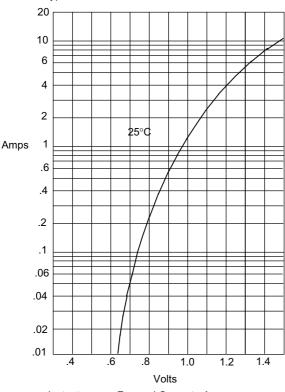


SDB101 thru SDB107



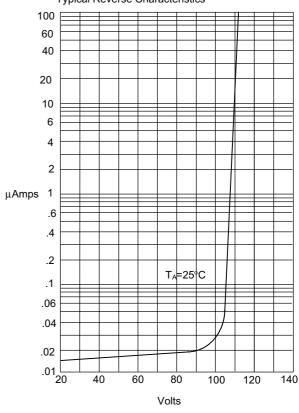
Micro Commercial Components

Figure 1
Typical Forward Characteristics

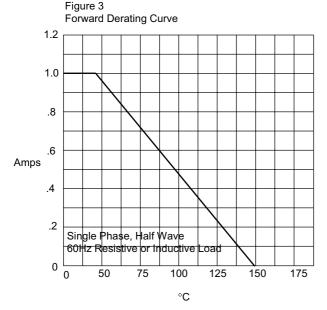


Instantaneous Forward Current - Amperesversus Instantaneous Forward Voltage - Volts

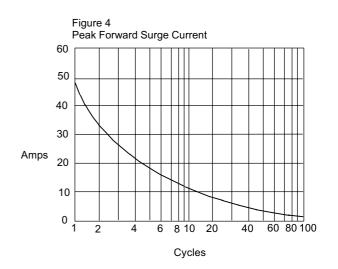
Figure 2
Typical Reverse Characteristics



Instantaneous Reverse Leakage Current - MicroAmperesersus Percent Of Rated Peak Reverse Voltage - Volts



Average Forward Rectified Current - Amperes/ersus Ambient Temperature - $^{\circ}$ C



Peak Forward Surge Current - Amperesversus Number Of Cycles At 60Hz - Cycles



Ordering Information

Device	Packing
(Part Number)-TP	Tape&Reel1.5Kpcs/Reel
(Part Number)-BP	Bulk;20Kpcs/Ctn

Note: Adding "-HF" suffix for halogen free, eg. Part Number-TP-HF

IMPORTANT NOTICE

Micro Commercial Components Corp. reserves the right to make changes without further notice to any product herein to make corrections, modifications, enhancements, improvements, or other changes. **Micro Commercial Components Corp.** does not assume any liability arising out of the application or use of any product described herein; neither does it convey any license under its patent rights, nor the rights of others. The user of products in such applications shall assume all risks of such use and will agree to hold **Micro Commercial Components Corp.** and all the companies whose products are represented on our website, harmless against all damages.

LIFE SUPPORT

MCC's products are not authorized for use as critical components in life support devices or systems without the express written approval of Micro Commercial Components Corporation.

CUSTOMER AWARENESS

Counterfeiting of semiconductor parts is a growing problem in the industry. Micro Commercial Components (MCC) is taking strong measures to protect ourselves and our customers from the proliferation of counterfeit parts. MCC strongly encourages customers to purchase MCC parts either directly from MCC or from Authorized MCC Distributors who are listed by country on our web page cited below. Products customers buy either from MCC directly or from Authorized MCC Distributors are genuine parts, have full traceability, meet MCC's quality standards for handling and storage. MCC will not provide any warranty coverage or other assistance for parts bought from Unauthorized Sources. MCC is committed to combat this global problem and encourage our customers to do their part in stopping this practice by buying direct or from authorized distributors.