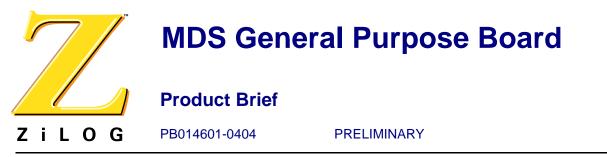
### Modular Development System



# **Product Block Diagram**

External Memory	External 8-Bit Bus	2 x 16 LCD Display
Two RS-232 2-wire Inputs	MDS- Compatible	3 x 4 Keypad
Optional GPS, RF Transceiver, Digital Compass	Processor Module	ADC Inputs
	I <sup>2</sup> C Bus Expanders	Buzzer
Relays, Temp Sensor, High-Drive Outputs		


# **Overview**

The General-Purpose MDS application board (MDS-GP) provides a convenient and powerful peripheral platform for use with Z8 Encore!® and eZ80Acclaim!<sup>™</sup> MDS-compatible processor modules. A number of PCB footprints and connectors are designed into the MDS-GP, giving design engineers the ability to add functions as needed. Terminal blocks are also provided on some I/O connections for easy attachment to other end user hardware.

A number of RS232 options are available on this product that can be selected under software control or using jumpers. Lots of possible applications can be developed with this and any ZiLOG MDS compatible processor module. ZiLOG's MDS processor modules are sold as stand-alone development kits that include everything you need at a low cost. Combining ZiLOG's MDS processor module with a MDS general-purpose board will give you lots of application possibilities.

### **Features**

- Supports the Z8 Encore! 64K, 8K, and XP 4K series MDS CPU modules
- Supports the eZ80Acclaim! eZ80F91 MDS CPU module
- 2 x 16 Character LCD display
- 3 x 4 Keypad matrix
- 512K bytes Fast SRAM
- Both 5 and 9-12volt DC input jacks
- RS485 interface/screw terminal block I/O +12volt, D+, D-, GND (Power can be supplied to the board using this 12V input)
- Terminal block inputs for some ADC channels on the Z8 Encore! family
- 6 high-drive outputs with terminal blocks. Jumper selectable 5 or 12 volt supply
- Footprints for two relays with terminal block access.
- Plug-in for Trimble's Lasson SQ GPS module
- Plug-in for Maxstream (900MHz or 2.4GHz) Data module
- Buzzer
- I2C temperature sensor
- I2C 4-pin I/O connector
- External 8-bit data I/O connector. Can interface to Larger Graphic LCD Displays
- Large breadboard area
- Two 10-pin RS232 ports
- Pot control for one ADC channel
- Footprint for Dinsmore 1490 Digital Compass
- Software or jumper-controllable RS232 routing
- Footprints for additional Flash memory devices
- 4-layer PCB
- Battery option



- JTAG and ZDI debug interfaces
- $5\frac{1}{4}$  inches by  $9\frac{3}{4}$  inches

## **Functional Diagram**

Figure 1 provides a functional diagram of the MDS-GP board.

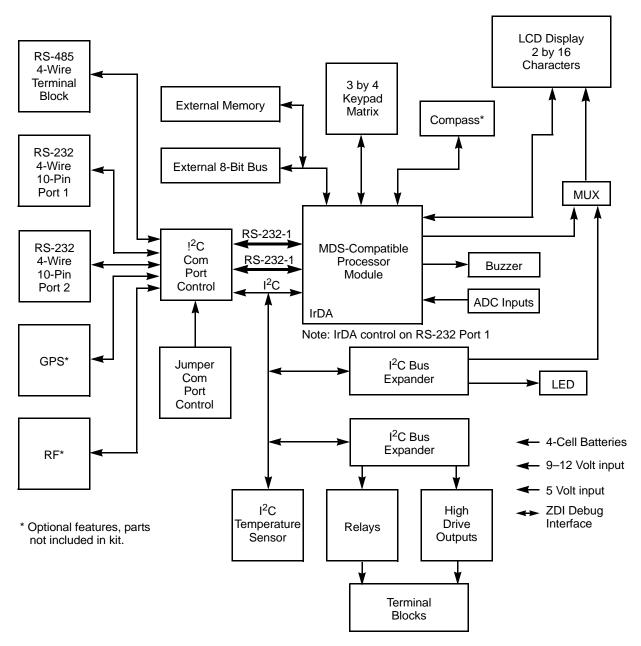



Figure 1. MDS-GP Functional Diagram



3

## **MDS-GP Board Accessories**

The MDS-GP Board includes the following:

#### Hardware


- Z8 Encore!<sup>®</sup> 8K Series Development board
- Smart Cable for PC to Z8 Encore!<sup>®</sup> 8K Series Development board (DB9 to 6-pin male)
- 5VDC power supply

### Software (on CD-ROM)

- ZDS II–Z8 Encore!<sup>®</sup> IDE with ANSI C-Compiler
- Sample code
- Document Browser
- Acrobat Reader install program

#### Documentation

- Quick Start Guide
- Registration card
- MDS-GP board technical documentation (on CD-ROM)
  - User Manual
  - ZDS II IDE User Manual
  - Product brief



#### 4

# **Ordering Information**

Order the MDS-GP board and related products from ZiLOG, referencing the following part numbers. For more information regarding ordering, please consult your local ZiLOG sales office. The ZiLOG website at <u>www.zilog.com</u> lists all regional offices and provides additional Z8 Encore!<sup>®</sup> product information.

#### eZ80Acclaim!


- eZ80F91 Development Kit, PN EZ80F910200ZCO
- eZ80F91 module: EZ80F915050MOD

#### Z8 Encore!

- 64K Series Development kit, PN Z8F64200100KIT
- 8K Series Development kit, PN Z8F08200100KIT
- XP 4K Series Development kit, PN Z8F04A28100KIT

#### MDS-GP Kit

• PN ZGENPRP0100MDS



5

### Disclaimer

©2004 by ZiLOG, Inc. All rights reserved. Information in this publication concerning the devices, applications, or technology described is intended to suggest possible uses and may be superseded. ZiLOG, INC. DOES NOT ASSUME LIABILITY FOR OR PROVIDE A REPRESENTATION OF ACCURACY OF THE INFORMATION, DEVICES, OR TECHNOLOGY DESCRIBED IN THIS DOCUMENT. ZILOG ALSO DOES NOT ASSUME LIABILITY FOR INTELLECTUAL PROPERTY INFRINGEMENT RELATED IN ANY MANNER TO USE OF INFORMATION, DEVICES, OR TECHNOLOGY DESCRIBED HEREIN OR OTHERWISE. Devices sold by ZiLOG, Inc. are covered by warranty and limitation of liability provisions appearing in the ZiLOG, Inc. Terms and Conditions of Sale. ZiLOG, Inc. makes no warranty of merchantability or fitness for any purpose. Except with the express written approval of ZiLOG, use of information, devices, or technology as critical components of life support systems is not authorized. No licenses are conveyed, implicitly or otherwise, by this document under any intellectual property rights.