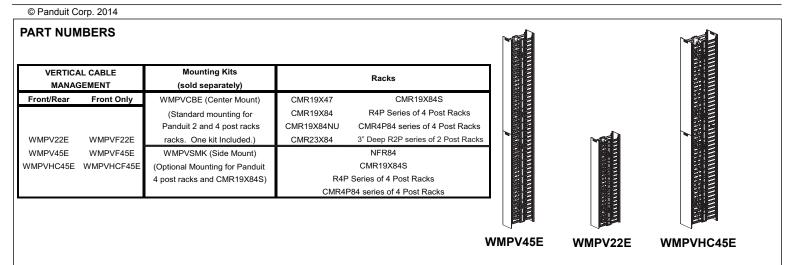
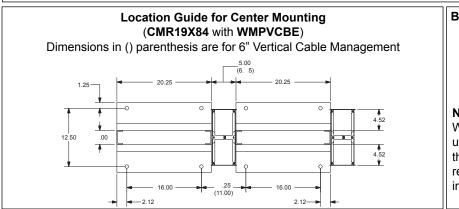
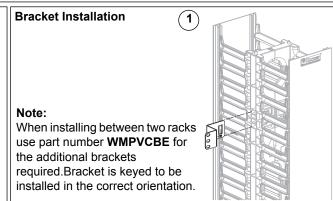


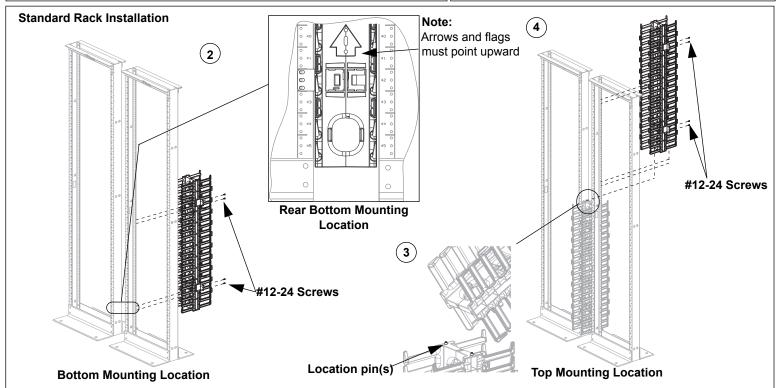
## **NETRUNNER Vertical Cable Managers**

## **INSTRUCTIONS CM308E**



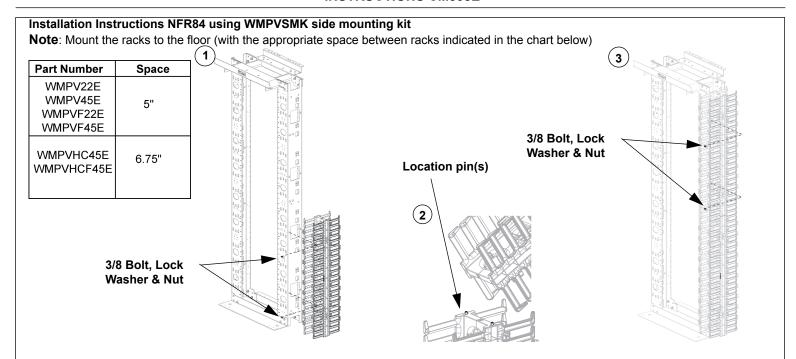


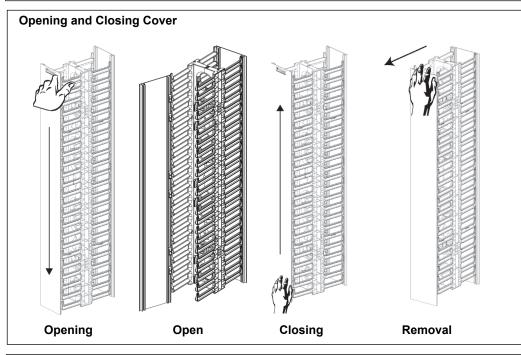


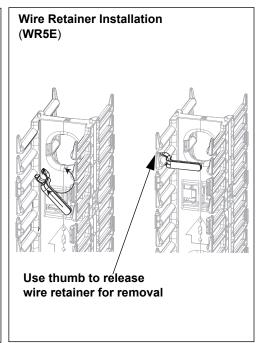


FOR TECHNICAL SUPPORT www.panduit.com/resources/install\_maintain.asp

## **INSTRUCTIONS CM308E**







## **CABLE CAPACITY CHART\***

Part Number	UTP Cable .187" dia.		ScTP or CAT 6 Cable .25" dia.		Channel Area	
	Front	Back	Front	Back	Front	Back
WMPVHC45E	475	475	265	265	32.7	32.7
WMPVHCF45E	475	-	265	-	32.7	-
WMPV22E	270	270	150	150	18.5	18.5
WMPV45E	270	270	150	150	18.5	18.5
WMPVF22E	270	-	150	-	18.5	-
WMPVF45E	270	-	150	-	18.5	-

NOTE: These capacity estimates represent the maximum number of cables that can be routed through the NetRunner™ vertical channels in an ideal vertical pass-through application. These figures do not account for routing inefficiencies such as cable bundling, slack management, and the entrance/exit of cables through the finger slot openings.

\*Capacity = Channel Area x 40% Fill Factor

For instructions in Local Languages and Technical Support:



E-mail: techsupport@panduit.com Fax: (866)405-6654