AMERICAS

DATASHEET

Technical Data Sheet 1.6×0.8mm Package Infrared LED EAISV1608A0

Features

- Peak wavelength λ p=850nm
- Low forward voltage
- Pb free
- The product itself will remain within RoHS compliant version.

Description


• EAISV1608A0 is an infrared emitting diode in miniature SMD package which is molded in a black plastic with semicircle and top view lens. The device is spectrally matched with silicon photodiode and phototransistor.

Applications

• Infrared applied system

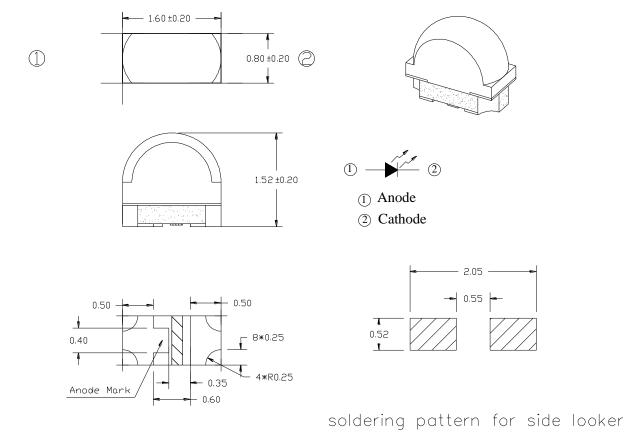
Device Selection Guide

Device No.	Chip Material	Lens Color
EAISV1608A0	GaAlAs	Black



AMERICAS

Package Dimensions



Notes: 1.All dimensions are in millimeters 2.Tolerances unless dimensions ±0.1mm

Absolute Maximum Ratings (Ta=25°C)

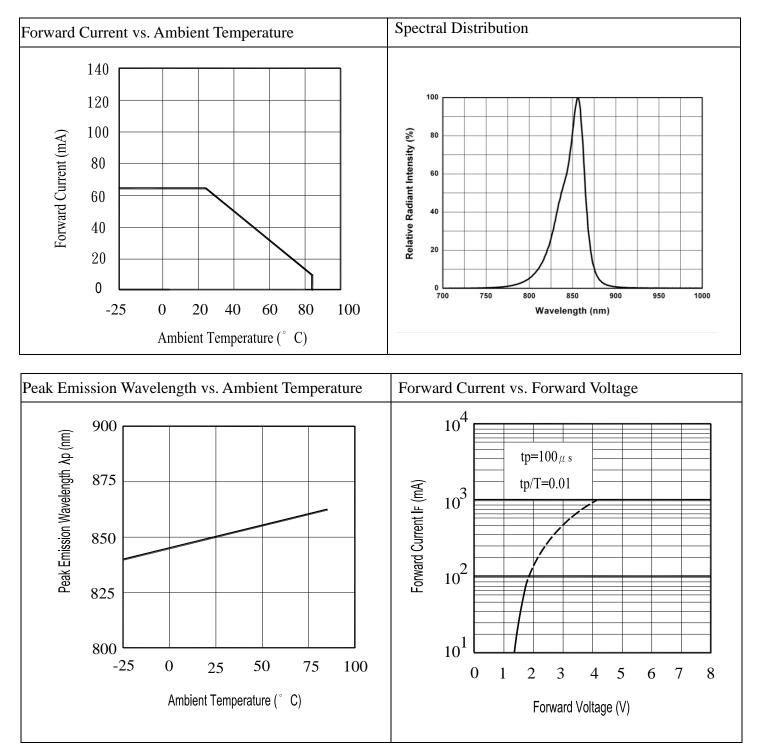
Parameter	Symbol	Rating	Unit
Continuous Forward Current	$I_{\rm F}$	65	mA
Peak Forward Current *1	I _{FP}	1.0	Α
Reverse Voltage	V _R	5	V
Operating Temperature	T _{opr}	-40 ~ +100	°C
Storage Temperature	T _{stg}	-40 ~ +100	°C
Soldering Temperature *2	T _{sol}	260	°C
Power Dissipation at(or below) 25°C Free Air Temperature	P _d	100	mW

Notes: *1:I_{FP} Conditions--Pulse Width \leq 100µ s and Duty \leq 1%. *2:Soldering time \leq 5 seconds.

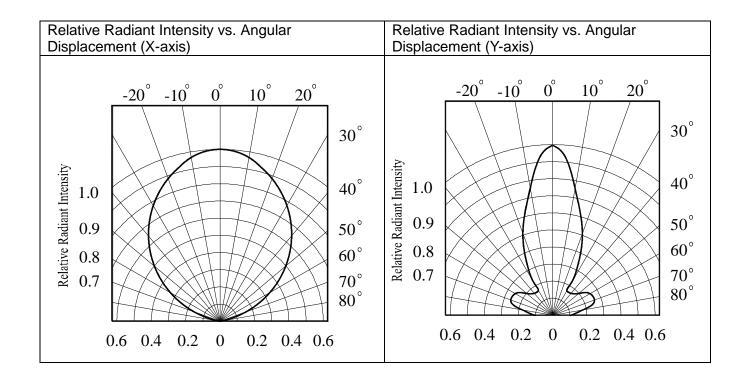
Electro-Optical Characteristics (Ta=25°C)

Parameter	Symbol	Min.	Тур.	Max.	Unit	Condition
Radiant Intensity	Ie	2.0	5.0		mW/sr	I _F =20mA
Peak Wavelength	λр	840	850	870	nm	I _F =100mA
Spectral Bandwidth	Δλ		30		nm	I _F =100mA
Forward Voltage	V _F		1.4	1.7	V	I _F =20mA
Reverse Current	I _R			10	μA	V _R =5V
Rise time	tr		16		ns	I _F =20mA
Fall time	tf		30		ns	I _F =20mA
View Angle	2θ _{1/2} —		100		deg	L 20m A
			40			I _F =20mA

Typical Electrical/Optical/Characteristics Curves for IR



AMERICAS





Precautions For Use

1. Over-current-proof

Customer must apply resistors for protection, otherwise slight voltage shift will cause big

current change (Burn out will happen).

- 2. Storage
 - 2.1 Do not open moisture proof bag before the products are ready to use.

2.2 Before opening the package, the LEDs should be kept at 30° C or less and 90%RH or less.

2.3 The LEDs should be used within a year.

2.4 After opening the package, the LEDs should be kept at 30° C or less and 60° RH or less.

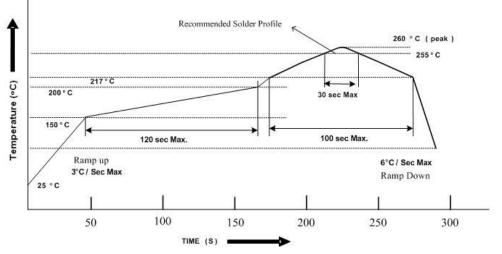
2.5 The LEDs should be used within 168 hours (7 days) after opening the package

2.6 If the moisture absorbent material (silica gel) has faded away or the LEDs have exceeded the storage time, baking treatment should be performed using the following conditions.

Baking treatment : $60\pm5^{\circ}$ C for Min. 24 hours.

Soldering Condition 3.

3.1 Pb-free solder temperature profile



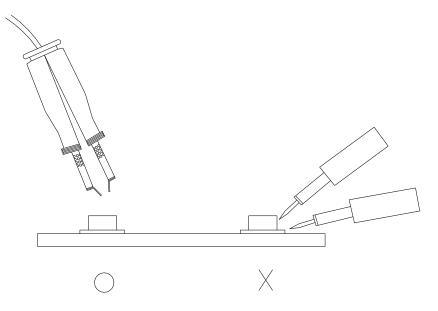
- 3.2 Reflow soldering should not be done more than two times.
- 3.3 When soldering, do not put stress on the LEDs during heating.
- 3.4 After soldering, do not warp the circuit board.

4. Soldering Iron

Each terminal is to go to the tip of soldering iron temperature less than 350° C for 3 seconds within once in less than the soldering iron capacity 25W. Leave two seconds and more intervals, and do soldering of each terminal. Be careful because the damage of the product is often started at the time of the hand solder.

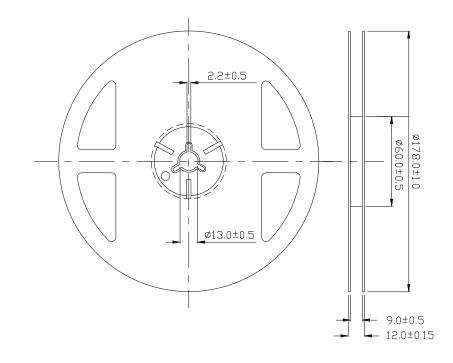
5. Repairing

Repair should not be done after the LEDs have been soldered. When repairing is unavoidable, a double-head soldering iron should be used (as below figure). It should be confirmed beforehand whether the characteristics of the LEDs will or will not be damaged by repairing.



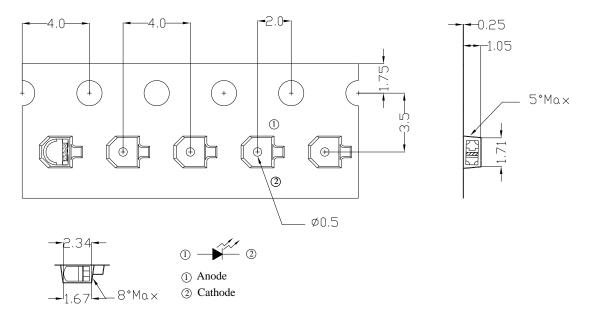


Package Dimensions



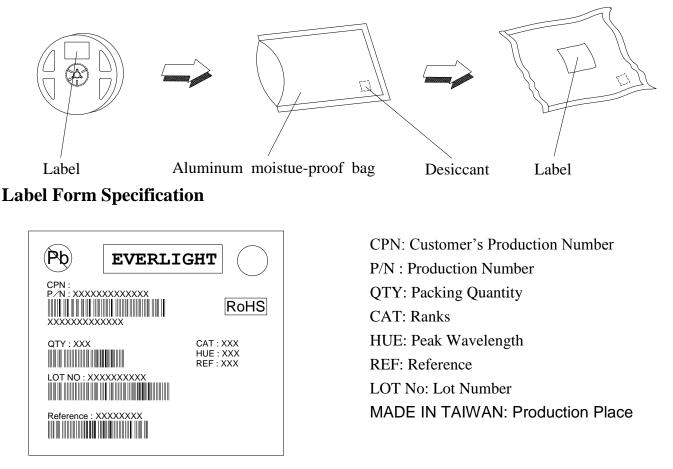
Note: The tolerances unless mentioned is ± 0.1 mm, Unit = mm

2. Carrier Tape Dimensions:(Quantity: 2000pcs/reel)



Note: The tolerances unless mentioned is ± 0.1 mm, Unit = mm

Packing Procedure



Notes

- 1. Above specification may be changed without notice. Everlight Americas will reserve authority on material change for above specification.
- 2. When using this product, please observe the absolute maximum ratings and the instructions for using outlined in these specification sheets. Everlight Americas assumes no responsibility for any damage resulting from use of the product which does not comply with the absolute maximum ratings and the instructions included in these specification sheets.
- 3. These specification sheets include materials protected under copyright of Everlight Americas corporation. Please don't reproduce or cause anyone to reproduce them without Everlight Americas's consent.