

## **SERIES 62HN High Torque, Non-Turn**

**Concentric Shaft** 

### **FEATURES**

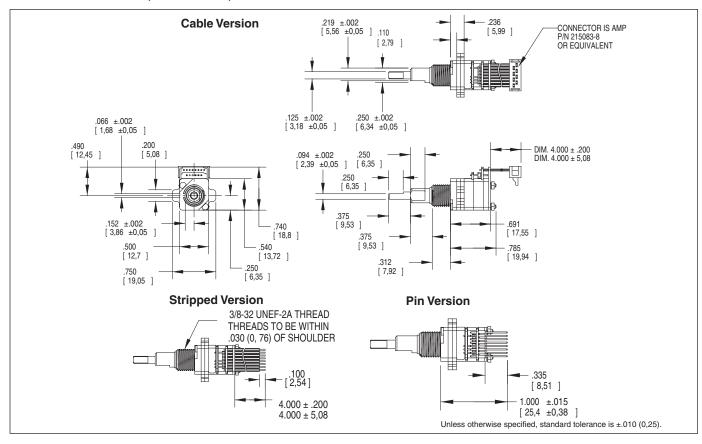
- High Rotational Torque Provides Positive Tactile Feedback
- Non-turn Pushbutton to Ensure Pushbutton Text and Orientation
- Optically Coupled for More than a Million Cycles
- Seperate Pushbutton Function
- · Compatible with CMOS, TTL and **HCMOS** Logic
- Available in 8,12 and 16 Detent **Positions**
- · Choice of Cable Length and Terminations

## **APPLICATIONS**

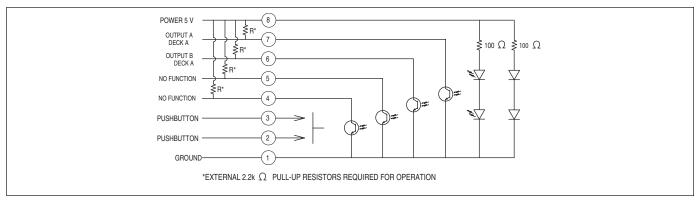
Avionics



# **DIMENSIONS** in inches (and millimeters)

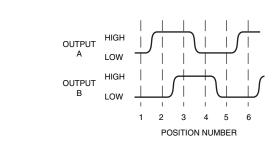


### **CIRCUITRY**





#### **WAVEFORM AND TRUTH TABLE**



Clockwise Rotation		
Position	Output A	Output B
1		
2	•	
3	•	•
4		•

Indicates logic high; blank indicates logic low. Code repeats every 4 positions.

#### **SPECIFICATIONS**

**Pushbutton Switch Ratings** Rating: at 5 Vdc, 10 mA, resistive

Contact Resistance: less than 10 ohms (TTL or CMOS compatible)

Pushbutton Life: 3 million actuations

minimum

Voltage Breakdown: 250 Vac between

mutually insulated parts

Contact Bounce: less than 4 mS at make

and less than 10 mS at break Actuation Force: 1100 ±300g

**Encoder Ratings** 

Coding: 2-bit quadrature coded output Operating Voltage: 5.0 ±.25 Vdc

Supply Current: 30 mA maximum@5.0 Vdc

Logic Output Characteristics: Logic High: 3.0 Vdc minimum Logic Low: 1.0 Vdc maximum

Mechanical Life: 1,000,000 cycles minimum (One cycle is a rotation through all positions

and a full return)

Minimum Sink Current: 2.0 mA for 5 Vdc Power Consumption: 150mW maximum Output: open collector phototransistor Logic Rise and Fall Times: less than 30 mS

maximum

Operating Torque: 5.0 in-oz +/- 1.5 in-oz

Shaft Push Out Force: 45 lbs minimum Mounting Torque: 15 in-lbs maximum Terminal Strength: 15 lbs cable pull-out force

minimum

Operating Speed: 100 RPM maximum

**Environmental Ratings** 

Operating Temperature Range: -40°C to

85°C

Storage Temperature Range: -55°C to

100°C

Vibration Resistance: Harmonic motion with amplitude of 15G, within a varied 10 to 2000

Hz frequency for 12 hours

Mechanical Shock: Test 1: 100G, 6 mS, half sine, 12.3 ft/s; Test 2: 100G, 6 mS, sawtooth,

9.7 ft/s

Relative Humidity: 90-95% at 40°C for 96

hours

**Materials and Finishes** 

Code Housing: Reinforced thermoplastic

Shafts: Stainless Steel Bushing: Zinc casting

Shaft Retaining Rings: Stainless steel

**Detent Spring:** Stainless steel **Detent Ball:** Stainless steel **Detent Section:** Hiloy 610

Printed Circuit Boards: NEMA grade FR-4

gold over nickel or palladium Terminals: Brass, tin-plated

Mounting Hardware: One brass, nickel-plated nut and zinc-plated spring steel with clear trivalent chromate finish lockwasher supplied with each switch. (Nut is 0.094 inches thick by

0.433 inches across flats) Rotor: Thermoplastic

Pushbutton Dome: Stainless steel Phototransistor: Planar Silicon NPN Infrared Emitter: Gallium aluminum

arsenide

Flex Cable: 28 AWG, stranded/top coated wire, PVC coated on .050 centers (cabled version)

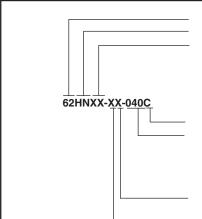
Header Pins: Brass, tin-plated

Spacer: Hiloy 610 Shim: Stainless Steel **Endcap:** Thermoplastic Non-turn Pin: Stainless steel

Backplate/Strain Relief: Stainless steel

Studs: Stainless steel

# ORDERING INFORMATION



Style: HN = High Torque, Concentric, Non-Turn

**Angle of Throw:**  $45 = 45^{\circ}$  or 8 positions,  $30 = 30^{\circ}$  or 12 positions,

 $22 = 22.5^{\circ}$  or 16 positions

**Termination:** S = stripped cable, C = connector, P = pins

Cable Termination: 040= 4.0in. Cable is terminated with Amp Connector

P/N 215083-6. See Amp Mateability Guide for mating connector details. \*Eliminate cable length if ordering

pins. (Ex: 62HN22-H9-P)

**Pushbutton Option:** 0 = w/o pushbutton, 9 = 1100g

> pushbutton H = High Torque

Custom materials, styles, colors, and markings are available. Control knobs available.

Available from your local Grayhill Component Distributor.

For prices and discounts, contact a local Sales Office, an authorized local Distributor, or Grayhill.

**Rotational Torque:**